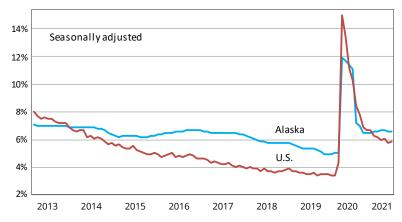
# Unemployment Rates, Alaska and U.S.

## **Area Unemployment Rates**

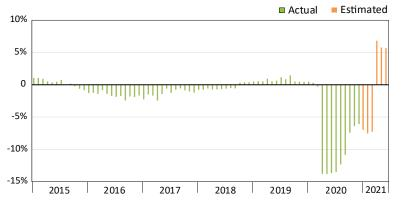
January 2013 to June 2021



Sources: Alaska Department of Labor and Workforce Development, Research and Analysis Section; and U.S. Bureau of Labor Statistics

### Wage and Salary Employment

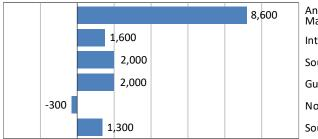
Percent change from same month the previous year



Source: Alaska Department of Labor and Workforce Development, Research and Analysis Section

# **Regional Employment**

June 2021 compared to June 2020



Anchorage/

Mat-Su Region

Interior Region

Southeast Region

Gulf Coast Region

- Northern Region
- Southwest Region

Regional totals may not sum to statewide total due to rounding and independent estimation methods.

Source: Alaska Department of Labor and Workforce Development, Research and Analysis Section

Not seasonally adjusted<sup>1</sup>

	Rate			
	6/21 <sup>⊳</sup>	5/21	6/20	
Anchorage/Mat-Su Region	<b>6.4</b>	<b>6.1</b>	<b>11.1</b>	
Anchorage, Municipality	6.2	5.9	10.9	
Matanuska-Susitna Borough	7.2	6.8	11.8	
<b>Gulf Coast Region</b>	<b>6.7</b>	<b>7.2</b>	<b>11.1</b>	
Kenai Peninsula Borough	7.1	7.4	12.0	
Kodiak Island Borough	5.5	6.1	8.1	
Valdez-Cordova Census Area	6.1	7.5	9.8	
Interior Region	<b>5.7</b>	<b>5.4</b>	<b>9.8</b>	
Denali Borough	9.8	11.9	19.8	
Fairbanks North Star Borough	5.2	4.9	9.3	
Southeast Fairbanks Census Area	6.9	6.3	9.1	
Yukon-Koyukuk Census Area	12.4	11.8	16.0	
<b>Northern Region</b>	<b>10.7</b>	<b>9.9</b>	<b>13.5</b>	
Nome Census Area	11.8	11.3	14.6	
North Slope Borough	7.0	6.0	9.3	
Northwest Arctic Borough	12.9	12.4	16.5	
Southeast Region	6.4	<b>6.1</b>	<b>12.3</b>	
Haines Borough	10.0	10.4	20.5	
Hoonah-Angoon Census Area	10.5	10.3	16.7	
Juneau, City and Borough	5.1	4.9	10.8	
Ketchikan Gateway Borough	7.7	7.4	13.4	
Petersburg Borough	6.7	6.7	10.8	
Prince of Wales-Hyder CA	7.9	7.2	12.4	
Sitka, City and Borough	4.7	4.7	11.3	
Skagway, Municipality	12.2	12.4	26.1	
Wrangell, City and Borough	6.5	6.2	11.2	
Yakutat, City and Borough	7.5	7.4	8.9	
Southwest Region	<b>9.7</b>	<b>10.3</b>	<b>12.5</b>	
Aleutians East Borough	1.7	2.9	4.4	
Aleutians West Census Area	3.2	4.7	7.6	
Bethel Census Area	13.0	12.3	15.0	
Bristol Bay Borough	3.5	5.7	4.8	
Dillingham Census Area	8.3	8.5	11.3	
Kusilvak Census Area	24.0	20.5	28.7	
Lake and Peninsula Borough	8.5	9.6	11.2	

P = Preliminary. As more information becomes available, data are revised every month for the previous month and again at the end of every calendar year.

Note: The official definition of unemployment excludes anyone who has not actively attempted to find work in the four-week period up to and including the week that includes the 12th of the reference month.

<sup>1</sup>Unemployment rates that are not seasonally adjusted should not be compared with those that are.

Sources: Alaska Department of Labor and Workforce Development, Research and Analysis Section; and U.S. Bureau of Labor Statistics

# Total Monthly Employment, 2019 through 2021



Source: Alaska Department of Labor and Workforce Development, Research and Analysis Section

Oil and Gas6,2006,1007,100-900-12.7%10,000-3,800Construction18,60016,50017,4001,2006.9%18,6000Manufacturing16,20010,30015,0001,2008.0%16,300-100Trade, Transportation, and Utilities62,20060,30058,0004,2007.2%68,500-6,300Wholesale6,0006,1006,100-100-1.6%6,600-600Retail35,10033,50033,3001,8005.4%37,000-1,900Transp, Warehousing, Utilities21,10020,70018,6002,50013.4%24,900-3,800Information4,8004,7004,80000%5,400-600								
Jun 2021* May 2021* Jun 2020 Change Percent Jobs to 6/21   Total Nonfarm Employment 318,800 305,000 301,800 17,000 5.6% 349,400 -30,600   Mining and Logging 10,400 9,900 10,700 -300 -2.8% 13,600 -3,200   Oil and Gas 6,200 6,100 7,100 -900 -12.7% 10,000 -3,800   Construction 18,600 16,500 17,400 1,200 6.9% 18,600 0   Maufacturing 16,200 10,300 15,000 1,200 8.0% 16,300 -100   Trade, Transportation, and Utilities 62,200 60,300 58,000 4,200 7.2% 68,500 -6,300   Wholesale 6,000 6,100 -100 -1.6% 6,600 -6000   Retail 35,100 33,500 33,300 1,800 5.4% 37,000 -1,900   Transp, Warehousing, Utilities 21,100 20,700 18,600 0 0%		Average Monthly Employment		Compared to Jun 2020		June 2019		
Total Private243,600228,200228,20015,4006.7%268,500-24,900Mining and Logging10,4009,90010,700-300-2.8%13,600-3,200Oil and Gas6,2006,1007,100-900-12.7%10,000-3,800Construction18,60016,50017,4001,2006.9%18,6000Manufacturing16,20010,30015,0001,2008.0%16,300-100Trade, Transportation, and Utilities62,20060,30058,0004,2007.2%68,500-6,300Wholesale6,0006,1006,100-100-1.6%6,600-6,000Retail35,10033,50033,3001,8005.4%37,000-1,900Transp, Warehousing, Utilities21,10020,70018,6002,50013.4%24,900-3,800Information4,8004,7004,80000%5,400-6000Financial Activities10,60010,50010,800-200-1.9%12,400-1,800Professional and Business Services27,80026,10025,9001,9007.3%28,700-900Education and Health50,70050,60048,5002,2004.5%50,800-100Health Care38,80038,90037,7001,1002.9%38,8000Leisure and Hospitality31,50028,70027,0004,50016.7%42,800-11,300<		Jun 2021*	May 2021*	Jun 2020	Change	Percent	Jobs	•
Mining and Logging10,4009,90010,700-300-2.8%13,600-3,200Oil and Gas6,2006,1007,100-900-12.7%10,000-3,800Construction18,60016,50017,4001,2006.9%18,6000Manufacturing16,20010,30015,0001,2008.0%16,300-100Trade, Transportation, and Utilities62,20060,30058,0004,2007.2%68,500-6,300Wholesale6,0006,1006,100-100-1.6%6,600-6000Retail35,10033,50033,3001,8005.4%37,000-1,900Transp, Warehousing, Utilities21,10020,70018,6002,50013.4%24,900-3,800Information4,8004,7004,80000%5,400-600Financial Activities10,60010,50010,800-200-1.9%12,400-1,800Professional and Business Services27,80026,10025,9001,9007.3%28,700-900Education and Health50,70050,60048,5002,2004.5%50,800-100Health Care38,80038,90037,7001,1002.9%38,8000Leisure and Hospitality31,50028,70027,0004,50016.7%42,800-11,300	Total Nonfarm Employment	318,800	305,000	301,800	17,000	5.6%	349,400	-30,600
Mining and Logging10,4009,90010,700-300-2.8%13,600-3,200Oil and Gas6,2006,1007,100-900-12.7%10,000-3,800Construction18,60016,50017,4001,2006.9%18,6000Manufacturing16,20010,30015,0001,2008.0%16,300-100Trade, Transportation, and Utilities62,20060,30058,0004,2007.2%68,500-6,300Wholesale6,0006,1006,100-100-1.6%6,600-6000Retail35,10033,50033,3001,8005.4%37,000-1,900Transp, Warehousing, Utilities21,10020,70018,6002,50013.4%24,900-3,800Information4,8004,7004,80000%5,400-600Financial Activities10,60010,50010,800-200-1.9%12,400-1,800Professional and Business Services27,80026,10025,9001,9007.3%28,700-900Education and Health50,70050,60048,5002,2004.5%50,800-100Health Care38,80038,90037,7001,1002.9%38,8000Leisure and Hospitality31,50028,70027,0004,50016.7%42,800-11,300								
Oil and Gas6,2006,1007,100-900-12.7%10,000-3,800Construction18,60016,50017,4001,2006.9%18,6000Manufacturing16,20010,30015,0001,2008.0%16,300-100Trade, Transportation, and Utilities62,20060,30058,0004,2007.2%68,500-6,300Wholesale6,0006,1006,100-100-1.6%6,600-600Retail35,10033,50033,3001,8005.4%37,000-1,900Transp, Warehousing, Utilities21,10020,70018,6002,50013.4%24,900-3,800Information4,8004,7004,80000%5,400-600Financial Activities10,60010,50010,800-200-1.9%12,400-1,800Professional and Business Services27,80026,10025,9001,9007.3%28,700-900Education and Health50,70050,60048,5002,2004.5%50,800-100Health Care38,80038,90037,7001,1002.9%38,80000Leisure and Hospitality31,50028,70027,0004,50016.7%42,800-11,300	Total Private	243,600	228,200	228,200	15,400	6.7%	268,500	-24,900
Construction18,60016,50017,4001,2006.9%18,6000Manufacturing16,20010,30015,0001,2008.0%16,300-100Trade, Transportation, and Utilities62,20060,30058,0004,2007.2%68,500-6,300Wholesale6,0006,1006,100-100-1.6%6,600-600Retail35,10033,50033,3001,8005.4%37,000-1,900Transp, Warehousing, Utilities21,10020,70018,6002,50013.4%24,900-3,800Information4,8004,7004,80000%5,400-600Financial Activities10,60010,50010,800-200-1.9%12,400-1,800Professional and Business Services27,80026,10025,9001,9007.3%28,700-900Education and Health50,70050,60048,5002,2004.5%50,800-100Health Care38,80038,90037,7001,1002.9%38,8000Leisure and Hospitality31,50028,70027,0004,50016.7%42,800-11,300	Mining and Logging	10,400	9,900	10,700	-300	-2.8%	13,600	-3,200
Manufacturing16,20010,30015,0001,2008.0%16,300-100Trade, Transportation, and Utilities62,20060,30058,0004,2007.2%68,500-6,300Wholesale6,0006,1006,100-100-1.6%6,600-600Retail35,10033,50033,3001,8005.4%37,000-1,900Transp, Warehousing, Utilities21,10020,70018,6002,50013.4%24,900-3,800Information4,8004,7004,80000%5,400-600Financial Activities10,60010,50010,800-200-1.9%12,400-1,800Professional and Business Services27,80026,10025,9001,9007.3%28,700-900Education and Health50,70050,60048,5002,2004.5%50,800-100Health Care38,80038,90037,7001,1002.9%38,8000-11,300Leisure and Hospitality31,50028,70027,0004,50016.7%42,800-11,300	Oil and Gas	6,200	6,100	7,100	-900	-12.7%	10,000	-3,800
Trade, Transportation, and Utilities62,20060,30058,0004,2007.2%68,500-6,300Wholesale6,0006,1006,100-100-1.6%6,600-600Retail35,10033,50033,3001,8005.4%37,000-1,900Transp, Warehousing, Utilities21,10020,70018,6002,50013.4%24,900-3,800Information4,8004,7004,80000%5,400-600Financial Activities10,60010,50010,800-200-1.9%12,400-1,800Professional and Business Services27,80026,10025,9001,9007.3%28,700-900Education and Health50,70050,60048,5002,2004.5%50,800-100Health Care38,80038,90037,7001,1002.9%38,8000Leisure and Hospitality31,50028,70027,0004,50016.7%42,800-11,300	Construction	18,600	16,500	17,400	1,200	6.9%	18,600	0
Wholesale6,0006,1006,100-100-1.6%6,600-600Retail35,10033,50033,3001,8005.4%37,000-1,900Transp, Warehousing, Utilities21,10020,70018,6002,50013.4%24,900-3,800Information4,8004,7004,80000%5,400-600Financial Activities10,60010,50010,800-200-1.9%12,400-1,800Professional and Business Services27,80026,10025,9001,9007.3%28,700-900Education and Health50,70050,60048,5002,2004.5%50,800-100Health Care38,80038,90037,7001,1002.9%38,8000Leisure and Hospitality31,50028,70027,0004,50016.7%42,800-11,300	Manufacturing	16,200	10,300	15,000	1,200	8.0%	16,300	-100
Retail35,10033,50033,3001,8005.4%37,000-1,900Transp, Warehousing, Utilities21,10020,70018,6002,50013.4%24,900-3,800Information4,8004,7004,80000%5,400-600Financial Activities10,60010,50010,800-200-1.9%12,400-1,800Professional and Business Services27,80026,10025,9001,9007.3%28,700-900Education and Health50,70050,60048,5002,2004.5%50,800-100Health Care38,80038,90037,7001,1002.9%38,8000Leisure and Hospitality31,50028,70027,0004,50016.7%42,800-11,300	Trade, Transportation, and Utilities	62,200	60,300	58,000	4,200	7.2%	68,500	-6,300
Transp, Warehousing, Utilities21,10020,70018,6002,50013.4%24,900-3,800Information4,8004,7004,80000%5,400-600Financial Activities10,60010,50010,800-200-1.9%12,400-1,800Professional and Business Services27,80026,10025,9001,9007.3%28,700-900Education and Health50,70050,60048,5002,2004.5%50,800-100Health Care38,80038,90037,7001,1002.9%38,8000Leisure and Hospitality31,50028,70027,0004,50016.7%42,800-11,300	Wholesale	6,000	6,100	6,100	-100	-1.6%	6,600	-600
Information4,8004,7004,80000%5,400-600Financial Activities10,60010,50010,800-200-1.9%12,400-1,800Professional and Business Services27,80026,10025,9001,9007.3%28,700-900Education and Health50,70050,60048,5002,2004.5%50,800-100Health Care38,80038,90037,7001,1002.9%38,8000Leisure and Hospitality31,50028,70027,0004,50016.7%42,800-11,300	Retail	35,100	33,500	33,300	1,800	5.4%	37,000	-1,900
Financial Activities10,60010,50010,800-200-1.9%12,400-1,800Professional and Business Services27,80026,10025,9001,9007.3%28,700-900Education and Health50,70050,60048,5002,2004.5%50,800-100Health Care38,80038,90037,7001,1002.9%38,8000Leisure and Hospitality31,50028,70027,0004,50016.7%42,800-11,300	Transp, Warehousing, Utilities	21,100	20,700	18,600	2,500	13.4%	24,900	-3,800
Professional and Business Services27,80026,10025,9001,9007.3%28,700-900Education and Health50,70050,60048,5002,2004.5%50,800-100Health Care38,80038,90037,7001,1002.9%38,8000Leisure and Hospitality31,50028,70027,0004,50016.7%42,800-11,300	Information	4,800	4,700	4,800	0	0%	5,400	-600
Education and Health Health Care50,70050,60048,5002,2004.5%50,800-100State38,80038,90037,7001,1002.9%38,8000Leisure and Hospitality31,50028,70027,0004,50016.7%42,800-11,300	Financial Activities	10,600	10,500	10,800	-200	-1.9%	12,400	-1,800
Health Care 38,800 38,900 37,700 1,100 2.9% 38,800 0   Leisure and Hospitality 31,500 28,700 27,000 4,500 16.7% 42,800 -11,300	Professional and Business Services	27,800	26,100	25,900	1,900	7.3%	28,700	-900
Leisure and Hospitality 31,500 28,700 27,000 4,500 16.7% 42,800 -11,300	Education and Health	50,700	50,600	48,500	2,200	4.5%	50,800	-100
	Health Care	38,800	38,900	37,700	1,100	2.9%	38,800	0
Other Services 10,800 10,600 10,100 700 6.9% 11,400 -600	Leisure and Hospitality	31,500	28,700	27,000	4,500	16.7%	42,800	-11,300
	Other Services	10,800	10,600	10,100	700	6.9%	11,400	-600
Total Government 75,200 76,800 73,600 1,600 2.2% 80,900 -5,700	Total Government	75,200	76,800	73,600	1,600	2.2%	80,900	-5,700
Federal <sup>1</sup> 15,900 15,700 15,600 300 1.9% 15,400 500	Federal <sup>1</sup>	15,900	15,700	15,600	300	1.9%	15,400	500
State <sup>2</sup> 22,100 22,000 21,800 300 1.4% 22,800 -700	State <sup>2</sup>	22,100	22,000	21,800	300	1.4%	22,800	-700
Local <sup>3</sup> 37,200 39,100 36,200 1,000 2.8% 42,700 -5,500	Local <sup>3</sup>	37,200	39,100	36,200	1,000	2.8%	42,700	-5,500

#### **Employment By Industry, June 2021**

\*Estimate

<sup>2</sup>Includes the University of Alaska

<sup>3</sup>Includes public schools and tribal government

Source: Alaska Department of Labor and Workforce Development, Research and Analysis Section

<sup>&</sup>lt;sup>1</sup>Excludes uniformed military