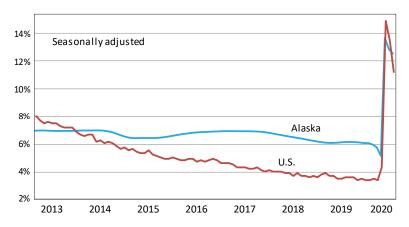
Unemployment Rates, Alaska and U.S.

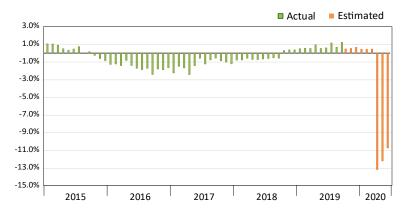
January 2013 to June 2020



Sources: Alaska Department of Labor and Workforce Development, Research and Analysis Section; and U.S. Bureau of Labor Statistics

Wage and Salary Employment

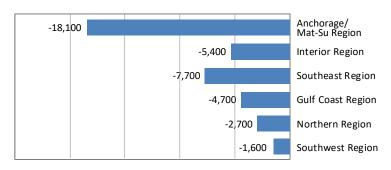
Percent change from same month the previous year



Source: Alaska Department of Labor and Workforce Development, Research and Analysis Section

Regional Employment

June 2020 compared to June 2019



Regional totals may not sum to statewide total due to rounding and independent estimation methods.

Source: Alaska Department of Labor and Workforce Development, Research and Analysis Section

Area Unemployment Rates

Not seasonally adjusted1

	Rate				
	06/20 ^P	05/20	06/19		
Anchorage/Mat-Su Region Anchorage, Municipality Matanuska-Susitna Borough	12.2 12.0 13.1	12.5 12.3 13.0	5.8 5.3 7.4		
Gulf Coast Region	12.5	13.3	5.9 6.0 5.1 6.2		
Kenai Peninsula Borough	13.4	14.1			
Kodiak Island Borough	10.5	10.2			
Valdez-Cordova Census Area	10.2	12.6			
Interior Region Denali Borough Fairbanks North Star Borough Southeast Fairbanks Census Area Yukon-Koyukuk Census Area	10.8	10.7	6.1		
	12.1	14.9	3.7		
	10.4	10.3	5.4		
	10.8	10.5	8.9		
	16.0	16.7	14.9		
Northern Region	14.9	13.2	12.1		
Nome Census Area	16.0	14.8	12.9		
North Slope Borough	9.9	8.1	7.0		
Northwest Arctic Borough	18.8	16.3	16.9		
Southeast Region Haines Borough Hoonah-Angoon Census Area Juneau, City and Borough Ketchikan Gateway Borough Petersburg Borough Prince of Wales-Hyder CA Sitka, City and Borough Skagway, Municipality Wrangell, City and Borough Yakutat, City and Borough	13.1 20.0 16.5 11.6 14.3 13.4 14.0 11.7 18.6 12.8	13.1 22.6 16.8 10.9 15.4 15.4 13.6 12.4 20.2 13.2	5.3 5.8 7.9 4.3 5.6 8.3 9.3 3.9 3.1 7.4 5.5		
Southwest Region Aleutians East Borough Aleutians West Census Area Bethel Census Area Bristol Bay Borough Dillingham Census Area Kusilvak Census Area Lake and Peninsula Borough	13.4	15.6	10.9		
	5.6	15.7	2.6		
	9.6	19.2	3.8		
	15.7	14.1	13.9		
	6.9	10.3	2.8		
	10.0	10.4	8.0		
	24.5	20.3	24.7		
	12.2	12.6	9.8		

P = Preliminary. As more information becomes available, data are revised every month for the previous month and again at the end of every calendar year.

Note: The official definition of unemployment excludes anyone who has not actively attempted to find work in the four-week period up to and including the week that includes the 12th of the reference month.

¹Unemployment rates that are not seasonally adjusted should not be compared with those that are.

Sources: Alaska Department of Labor and Workforce Development, Research and Analysis Section; and U.S. Bureau of Labor Statistics

Employment By Industry, June 2020

	Average Monthly Employment			Compared to June 2019	
	June 2020*	May 2020*	June 2019	Change	Percent
Total Nonfarm Employment	311,600	293,500	349,300	-37,700	-10.8%
Total Private	235,800	219,400	268,400	-32,600	-12.1%
Mining and Logging	12,600	12,400	13,700	-1,100	-8.0%
Oil and Gas	8,600	8,700	10,000	-1,400	-14.0%
Construction	16,400	14,700	18,500	-2,100	-11.4%
Manufacturing	14,800	9,500	16,300	-1,500	-9.2%
Trade, Transportation, Utilities	62,400	60,900	68,400	-6,000	-8.8%
Wholesale	6,200	6,200	6,600	-400	-6.1%
Retail	34,400	33,400	36,900	-2,500	-6.8%
Transportation, Warehousing, Utilities	21,800	21,300	24,900	-3,100	-12.4%
Information	5,000	5,000	5,400	-400	-7.4%
Financial Activities	12,000	11,100	12,500	-500	-4.0%
Professional and Business Services	27,100	26,600	28,700	-1,600	-5.6%
Education and Health	46,700	46,200	50,900	-4,200	-8.3%
Health Care	36,000	35,600	38,500	-2,500	-6.5%
Leisure and Hospitality	28,800	23,200	42,600	-13,800	-32.4%
Other Services	10,000	9,800	11,400	-1,400	-12.3%
Total Government	75,800	74,100	80,900	-5,100	-6.3%
Federal ¹	15,500	15,100	15,400	100	0.6%
State ²	21,700	21,600	22,800	-1,100	-4.8%
Local ³	38,600	37,400	42,700	-4,100	-9.6%

Source: Alaska Department of Labor and Workforce Development, Research and Analysis Section

^{*}Estimate

¹Excludes uniformed military

²Includes the University of Alaska

³Includes public schools and tribal government