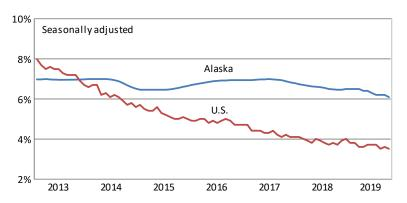
#### **Unemployment Rates, Alaska and U.S.**

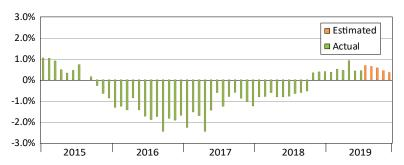
January 2013 to November 2019



Sources: Alaska Department of Labor and Workforce Development, Research and Analysis Section; and U.S. Bureau of Labor Statistics

## **Wage and Salary Employment**

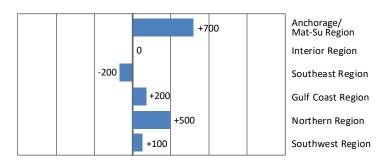
Percent change from same month the previous year



Source: Alaska Department of Labor and Workforce Development, Research and Analysis Section

### **Regional Employment**

November 2019 compared to November 2018



Regional totals may not sum to statewide total due to rounding and independent estimation methods.

Source: Alaska Department of Labor and Workforce Development, Research and Analysis Section

#### **Area Unemployment Rates**

Not seasonally adjusted1

	Rate				
	11/19 <sup>p</sup>	10/19	11/18		
Anchorage/Mat-Su Region Anchorage, Municipality Matanuska-Susitna Borough	<b>5.2</b> 4.8 6.5	<b>5.0</b> 4.7 6.1	<b>5.6</b> 5.2 7.1		
Gulf Coast Region Kenai Peninsula Borough Kodiak Island Borough Valdez-Cordova Census Area	<b>7.2</b> 7.1 5.6 10.1	<b>6.2</b> 4.6 8.3	<b>7.7</b> 7.8 5.9 9.5		
Interior Region Denali Borough Fairbanks North Star Borough Southeast Fairbanks Census Area Yukon-Koyukuk Census Area	6.0 16.9 5.3 8.2 12.4	<b>5.4</b> 9.3 4.9 7.7 11.3	6.3 16.8 5.6 9.2 14.5		
Northern Region Nome Census Area North Slope Borough Northwest Arctic Borough	9.9 9.5 6.6 14.1	<b>9.4</b> 8.8 7.1 12.8	9.9 10.7 6.4 12.8		
Southeast Region Haines Borough Hoonah-Angoon Census Area Juneau, City and Borough Ketchikan Gateway Borough Petersburg Borough Prince of Wales-Hyder CA Sitka, City and Borough Skagway, Municipality Wrangell, City and Borough Yakutat, City and Borough	6.3 13.5 14.3 4.4 6.9 9.0 9.0 4.6 18.2 8.1 8.0	5.5 8.3 10.2 4.2 6.0 8.9 8.4 4.4 7.3 7.0 8.0	6.6 11.9 17.3 4.7 6.9 8.1 10.7 4.0 19.7 7.5		
Southwest Region Aleutians East Borough Aleutians West Census Area Bethel Census Area Bristol Bay Borough Dillingham Census Area Kusilvak Census Area Lake and Peninsula Borough	9.9 4.7 5.0 11.2 12.4 7.9 15.5 8.9	9.0 2.5 4.3 11.4 7.6 7.1 15.2 7.9	10.4 5.1 4.7 11.6 11.4 8.2 17.4 13.3		

P = Preliminary. As more information becomes available, data are revised every month for the previous month and again at the end of every calendar year.

Note: The official definition of unemployment excludes anyone who has not actively attempted to find work in the four-week period up to and including the week that includes the 12th of the reference month.

<sup>1</sup>Unemployment rates that are not seasonally adjusted should not be compared with those that are.

Sources: Alaska Department of Labor and Workforce Development, Research and Analysis Section; and U.S. Bureau of Labor Statistics

# **Employment By Industry, November 2019**

	Average Monthly Employment			Compared to Nov 2018	
	Nov 2019*	Oct 2019*	Nov 2018	Change	Percent
Total Nonfarm Employment	317,000	327,700	315,900	1,100	0.3%
Total Private	236,200	246,600	234,600	1,600	0.7%
Mining and Logging	13,000	13,400	12,500	500	4.0%
Oil and Gas	9,700	9,900	9,300	400	4.3%
Construction	15,700	17,900	15,500	200	1.3%
Manufacturing	7,800	10,500	7,700	100	1.3%
Trade, Transportation, Utilities	62,500	64,100	62,500	0	0%
Wholesale	6,400	6,400	6,300	100	1.6%
Retail	35,600	35,400	35,800	-200	-0.6%
Transportation, Warehousing, Utilities	20,500	22,300	20,400	100	0.5%
Information	5,400	5,400	5,500	-100	-1.8%
Financial Activities	11,400	11,400	11,400	0	0%
Professional and Business Services	26,900	27,600	26,700	200	0.7%
Education and Health	51,100	50,800	50,800	300	0.6%
Health Care	38,600	38,300	38,300	300	0.8%
Leisure and Hospitality	31,300	34,400	31,000	300	1.0%
Other Services	11,100	11,100	11,000	100	0.9%
Total Government	80,800	81,100	81,300	-500	-0.6%
Federal <sup>1</sup>	14,600	14,800	14,500	100	0.7%
State <sup>2</sup>	23,300	23,500	23,900	-600	-2.5%
Local <sup>3</sup>	42,900	42,800	42,900	0	0%

Source: Alaska Department of Labor and Workforce Development, Research and Analysis Section

<sup>\*</sup>Estimate

¹Excludes uniformed military

²Includes the University of Alaska

³Includes public schools and tribal government