

Determinations and Decisions E-Response Users Guide Updated May 2025

What is SIDES?

SIDES stands for the State Information Data Exchange System. It's a software tool that empowers states, employers, Third Party Administrators (TPAs) and Professional Employer Organizations (PEOs) to quickly, accurately, and securely respond to unemployment insurance requests.

How it Works

SIDES E-Response is a free website where employers and their representatives submit UI responses directly to state unemployment agencies. When you receive a request, use the provided PIN to access and complete responses. Once completed, a confirmation number and downloadable PDF will immediately be available for your records.

Benefits

- Lost responses are a thing of the past. With direct online communication, feel confident knowing information was transmitted correctly and securely.
- Nationally consistent format for any size business. Eliminate submission errors with SIDES' consistent and intuitive format.
- Handles details so employers can focus on business. The innovative digital process reduces personnel time and effort.
- Enhances the integrity of the UI system. SIDES reduces UI tax rates and waste in the system.

SIDES E-Response

• • •

SIDES E-Response is an online tool for employers to quickly, accurately, and securely respond to state unemployment insurance requests. Built specifically for ease of use, employers can log into the website and submit responses easily anytime, anywhere.

Requirements

• • •

SIDES E-Response only requires an internet connection. There is no cost to use SIDES E-Response.

Determinations and Decisions Exchange

Determinations and Decisions permits the state to electronically transmit a non-monetary determination through SIDES. If there is a pending determination for review, an email notification will be sent to the SIDES contact email address on file, letting you know there is a pending determination to review. Be sure to review the determination immediately, if you disagree with the determination, you must appeal within 30 days of the date the email was sent.

Browsers Supported by SIDES

- IE 11 and above
- Chrome V44 and higher
- Firefox V37 and higher

SIDES E-Response is a web-based program developed through a partnership with the U.S. Department of Labor and state UI agencies to simplify and streamline requests and responses for UI information. SIDES E-response is a nationally standardized, electronic format to process UI information exchanges.

Alaska utilizes four of the available SIDES exchanges:

- Separation Information
- Additional Fact-Finding
- Determinations and Decisions
- Earnings Verification

Date: XX-XX-XXXX

Employer Name: Test, Inc.

Attention: HR/Payroll Delegate

Employer FEIN: *****1234

Employer SEIN: 0012345

This is the email notification you will receive, letting you know there is a pending separation determination to review.

Alaska Unemployment Insurance (UI) Determinations and Decisions notice(s) have been posted to your State Information Data Exchange System (SIDES) account.

To review the determination(s) and appeal instructions, please visit https://uisides.org, and select Determinations and Decisions from the SIDES application menu. You will need to enter 8 digits for your State Employer Identification Number (SEIN) by putting the appropriate number of leading zeros.

Alternatively, you may login to SIDES using the Single Sign-on (SSO) option located on the ES Tax Online, Employer Home page of your myAlaska account.

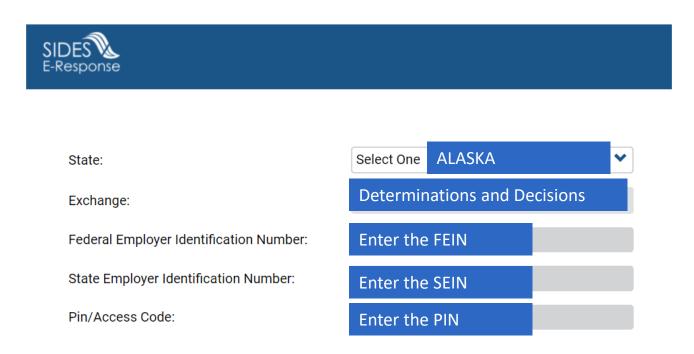
If you need additional assistance, please email our SIDES administrator at dol.sides@alaska.gov.

Thank you

Sincerely,

Department of Labor and Workforce Development Alaska Unemployment Insurance Program Once you are ready to sign into SIDES, you have two options:

- 1. Sign in directly through the SIDES website https://uisides.org, or
- 2. Sign into myAlaska at https://my.alaska.gov and navigate to the Employment Security Tax page for the business.



If you sign in directly through the SIDES website, you will see this screen. To review the separation determination, select Determinations and Decisions exchange. The SEIN must be a total of 8 digits. If the employer SEIN is less than 8 digits, you will need to enter leading zeros. For example; 00123456.



Tax Rates

Office Locations Don't miss important unemployment insurance tax information and upcoming changes! Subscribe to our emailed Alaska Employer Newsletter - CLICK HERE

Laws & Cases

Forms/Publications

Alaska Employer Newsletters

ES Tax Handbook

UI Tax Calculation Cookbook

Standard

Unclaimed Refunds

Frequently Asked Questions

Need a Speaker?

Alaska's Job Bank

Account: 123456 – ABC, Inc.

Select a different employer

Quarterly Reports

File a Report

Payments

Make a Payment / View Balance

Manage Bank Accounts

View Payments

User Services

My Account Information

Current Administrator

An administrator has not yet been established for this account. To request full access to this employer's account, go to **My Account**Information, and under Your Access Level, select Full. An activation letter will then be mailed to the employer's address of record. Upon receipt of this letter, you must return to this site and select Enter Activation Code from the main menu to enter the activation code contained in the letter.

Employer Maintenance

Registration

Close Account

Upload Documents

UI SIDES E-Response Switchboard

Please select an exchange to respond to requests.

Separation Information - 0 requests

Additional Fact-Finding - 0 requests

Determinations & Decisions - 2 requests

Earnings Verification - 0 requests

SIDES

Earnings Verification

Separation Exchanges

If you have any questions regarding SIDES, please visit this site.

If you choose to sign into SIDES using myAlaska, select Separation Exchanges in the bottom right corner of the Employer Home page. This will take you to the list of Separation Exchanges; Separation Information, Additional Fact-Finding, and Determinations and Decisions.



State: AK Log Out
FEIN:
SEIN: Switchboard

User Guide

Claim Details

Name

TEST EXAMPLE

Claim Number 000000000000001

Claim Effective 05/04/2025

Benefit Year Begin 05/04/2025

Determination Type Separation

Request 05/06/2025

Appeal Due 11:59 PM ET 06/05/2025

Response Status

View

View Request - 05/06/2025

Viewed - 05/05/2025

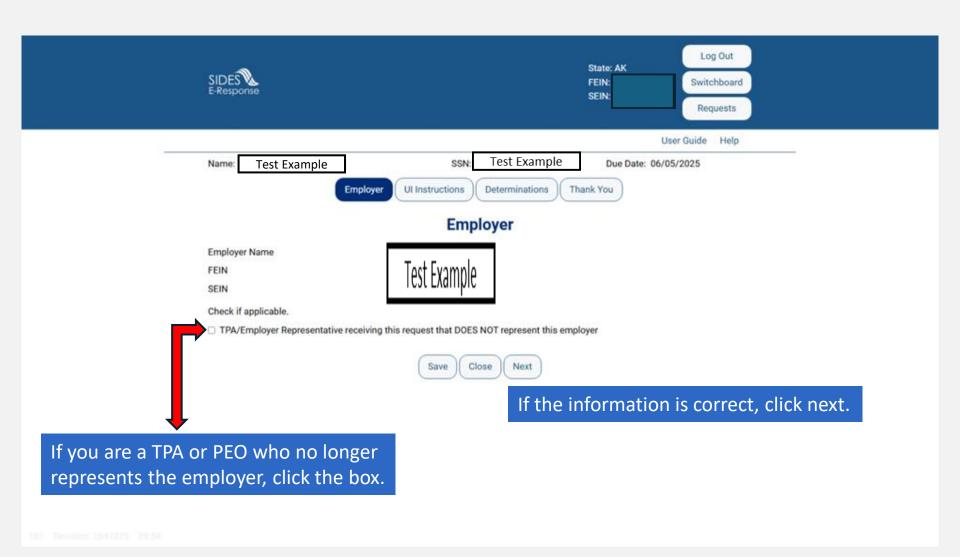
Viewed/No Action

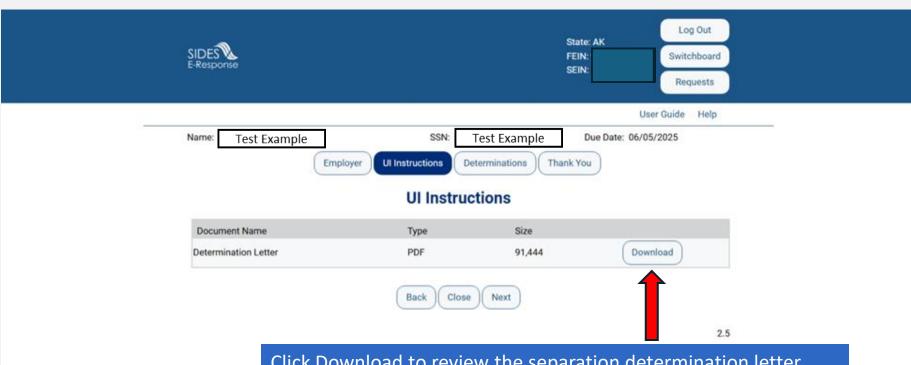
Determination

Back Ent

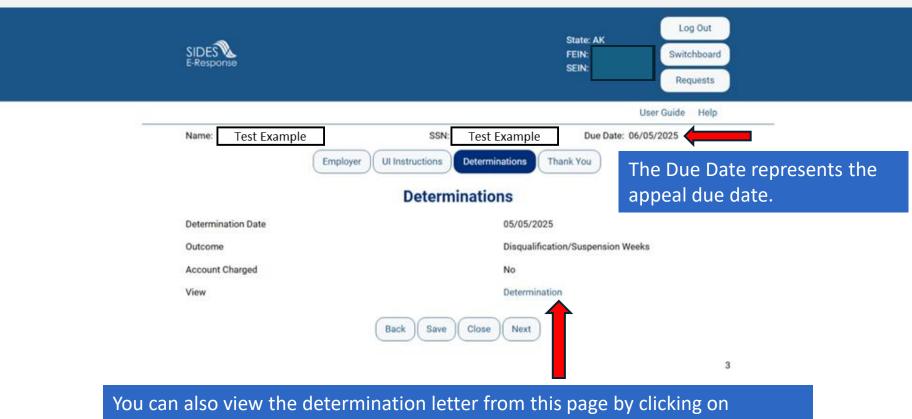
Enter Response

To begin the process for reviewing the determination, select Determination.

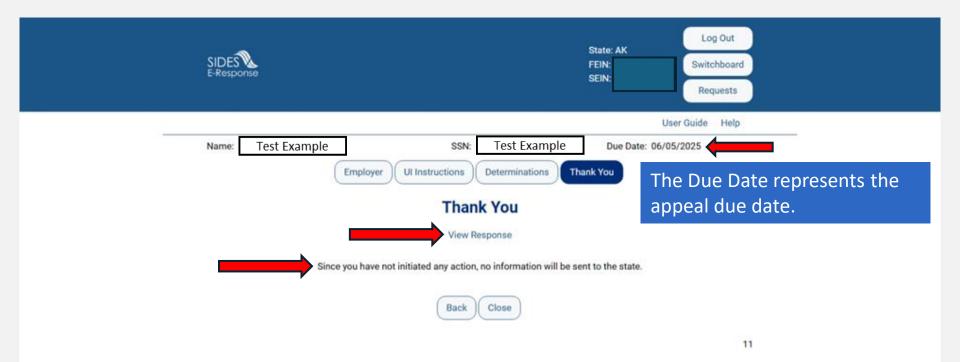




Click Download to review the separation determination letter. You can save a copy of the letter or print for your records if needed. If you disagree with the decision, follow the instructions on the Appeal Instructions section of the letter.



Determination.



You can disregard View Response and the advisory. Alaska does not provide an option for initiating any actions with Determinations and Decisions. If you disagree with the determination, you have the right to appeal using the appeal instructions in the determination letter. If you agree with the decision, you can click Close, the review is complete.