ALASKA ECONOMIC

TRENDS

1994-95 FORECAST



May 1994

SLOW GROWTH FOR ALASKA'S UNCERTAIN ECONOMY

RETAIL &
CONSTRUCTION KEEP
ANCHORAGE GOING

MIXED JOB GROWTH IN FAIRBANKS' FUTURE

SOUTHEAST INCHES AHEAD

FEBRUARY FIGURES
FLAT EXCEPT FISH

ALASKA DEPARTMENT OF LABOR WALTER J. HICKEL, GOVERNOR

ALASKA ECONOMIC

Alaska Economic Trends is a monthly publication dealing with a variety of economic-

related issues in the state.

Alaska Economic Trends is funded by the Alaska Employment Service and published by the Alaska Department of Labor, Research and Analysis Section, P.O. Box 25501, Juneau, Alaska 99802-5501, Telephone: (907) 465-4500. Telefax: (907) 465-2101.

Walter J. Hickel, Governor, State of Alaska

C.W. Mahlen, Commissioner, Department of Labor

Chuck Caldwell, Chief, Research and Analysis

J. Pennelope Goforth, Editor

May 1994 Volume 14 Number 5 ISSN 0160-3345



Contents

- 1 Alaska Forecast: Slow Growth Projected on Uncertain Backdrop
- 6 Anchorage Forecast: Retail and Construction Keep Economy Growing
- 10 Fairbanks Forecast: Mixed Job Growth in Fairbanks' Future
- 13 Southeast Forecast: Southeast Inches Ahead
- 17 Alaska's Employment Scene February Figures Flat, Except Fish

Employment Scene Tables:

- 18 Nonagricultural Wage and Salary Employment—Alaska & Anchorage
- 18 Hours and Earnings for Selected Industries
- Nonagricultural Wage and Salary
 Employment in Other Economic Regions
- 20 Unemployment Rates by Region and Census Area

This publication, released by the Department of Labor's Alaska Employment Service and Research and Analysis Section, was produced at a cost of \$.71 per copy.

Cover design by Jim Fowler

Printed and distributed by ASETS*, a vocational training center and employment program.



Slow Growth Projected on Uncertain Backdrop

by John Boucher

laska's economy will continue on a steady path during 1994 and 1995, extending the trend of slow job gains for two more years. Expansion driven by the construction and service-producing sectors best describes the outlook for the next two years. Meanwhile, Alaska's basic industries will struggle to maintain 1993 employment levels, a cause for concern when considering the long-term outlook.

The 1994-95 employment forecast reflects the recent history of Alaska's economy. (See Figure 1.) Employment growth has averaged about 2.0% annually since 1990 and it should remain at about that rate through 1995. The retail sector will continue as a leading source of job gains. Construction employment will also grow but not at last year's torrid pace. Alaska's services and transportation sectors will also key the economy to an overall job increase. A good outlook for the tourism industry is another bright spot in the job picture. On the down side, Alaska's hard rock mining industry, while showing potential for recovery, will continue to slide at least through 1994. Alaska's oil and gas industry will suffer the effects of a protracted oil price slump. The manufacturing industry will struggle, as losses in the forest products and fisheries industries will continue. The public sector, the largest employer of Alaskans, will also post job losses. (See Table 1 and Figure 2.)

General merchandisers grab the headlines again

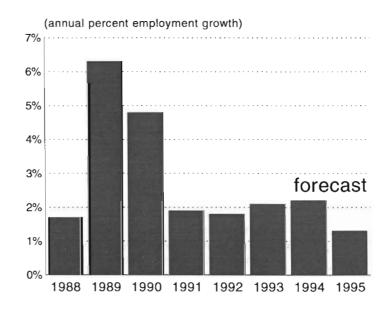
In 1991, retailers began a stampede of expansion in Alaska. It started with two stores in Fairbanks and moved throughout the state in the last two years. Last year, Kmart and Wal-Mart, the nation's largest retailers, began campaigns to forge a significant presence in Alaska's retail sector by constructing new stores around the state. Price-Costco and Fred Meyer also expanded, adding stores and expanding services offered at others. Meanwhile, Alaskan retailers were also expanding. Alaska's largest private sector em- Source: Alaska Department of Labor, Research & Analysis Section.

ployer, Carr-Gottstein, moved into new regions of Alaska, purchasing stores in Ketchikan, Nome and Kotzebue and announcing others for Juneau and Dutch Harbor. The next two years will see more of the same, as Wal-Marts open in Anchorage and Wasilla, Kmart opens in Juneau, and Fred Meyer expands on the Kenai Peninsula. Meanwhile, Carrs continues an aggressive expansion plan into more Alaskan locations. All of these point to the retail sector being a continuing source of job growth during the next two years.

The concern about projected retail growth is that it will come at the expense of existing retail jobs. This could happen; however, it's likely that retail retrenchment would be through attrition rather than rapid decline. In the short-term, retail trade will show some impressive job growth. A sluggish John Boucher is a labor economist with the Research & Analysis Section. Administrative Services Division, Alaska Department of Labor. He is located in Juneau.

Figure • 1

Alaska's Slow Employment Growth **Continues Through 1995**



Alaska Nonagricultural Wage & Salary Employment Forecast 1994-1995

	1992 Annual Average	1993 Annual Average	Percent Change 92-93	1994 Annual Average	Absolute Change 93-94	Percent Change 93-94	1995 Annual Average	Absolute Change 94-95	Percent Change 94-95
Total Nonag. Wage & Salary	247,200	252,500	2.1	258,100	5,600	2.2	261,500	3,400	1.3
Goods-producing	38,700	38,600	-0.3	39,250	650	1.7	39,150	-100	-0.3
Mining	10,500	10,000	-4.8	10,000	0	0.0	9,800	-200	-2.0
Construction	10,200	11,400	11.8	12,600	1,200	10.5	12,600	0	0.0
Manufacturing	18,000	17,100	-5.0	16,650	-450	-2.6	16,750	100	0.6
Seafood Processing	11,200	10,600	-5.4	10,300	-300	-2.8	10,300	0	0.0
Forest Products 1/	3,200	3,100	-3.1	2,875	-225	-7.3	2,925	50	1.7
Service-producing	208,400	213,900	2.6	218,850	4,950	2.3	222,350	3,500	1.6
Transportation	22,600	22,900	1.3	23,500	600	2.6	23,950	450	1.9
Trade	47,800	48,700	1.9	50,800	2,100	4.3	52,300	1,500	3.0
Wholesale Trade	8,000	8,000	0.0	8,000	0	0.0	8,000	0	0.0
Retail Trade	39,900	40,700	2.0	42,800	2,100	5.2	44,300	1,500	3.5
Finance-Ins. & Real Estate	10,700	11,100	3.7	11,250	150	1.4	11,350	100	0.9
Services & Misc.	54,100	56,800	5.0	59,000	2,200	3.9	60,800	1,800	3.1
Government	73,300	74,400	1.5	74,300	-100	-0.1	73,950	-350	-0.5
Federal	19,600	20,000	2.0	19,800	-200	-1.0	19,700	-100	-0.5
State	21,700	21,600	-0.5	21,500	-100	-0.5	21,250	-250	-1.2
Local	32,100	32,800	2.2	33,000	200	0.6	33,000	0	0.0

1/ Includes Pulp Mills as well as Lumber & Wood Products.

Subtotals may not add due to rounding.

Government includes teachers in primary and secondary schools and personnel employed by the University of Alaska.

Source: Alaska Department of Labor, Research & Analysis Section. basic sector and slow personal income growth are good reasons for skepticism about the retail expansion. On the other hand, Alaskans have one of the highest average disposable incomes in the nation, and they tend to purchase a tremendous amount of goods through mail-order outlets. One certainty is that the latest round of retail expansion will change the face of Alaskan retailing. The heated competition will benefit Alaskan consumers in the form of lower prices.

While general merchandisers will propel retail employment growth, other segments of the industry have a less robust outlook. The largest retail sector, eating and drinking establishments, should experience slow growth. Recent growth in eating and drinking establishments has been in establishments catering to the low and medium price range. This is attributable to two factors, changing demographics and income. Alaska's population is aging and is more likely to have families. At the same time, income growth has been sluggish, leaving less disposable income for dining out. Establishments catering to families at lower prices are thriving, but at the same time high-end restaurants are struggling. This trend assures

slow growth in the eating and drinking sector

Construction will grow, but at a slower pace

Alaska's construction industry flourished last year, led by Anchorage's best performance since 1986. The ingredients are in place for another good year in 1994, but growth is likely to be curtailed. One reason for the slowdown is that most of the construction projects related to the retail expansion, particularly in Anchorage, were completed in 1993. There are commercial projects which will add up to significant commercial construction activity, but a repeat of 1993 in commercial construction is unlikely. A partial list of commercial construction projects includes the completion of the 300-room Prince Hotel near Alyeska, the Juneau Carrs, and several smaller retail outlets in Anchorage. (See Anchorage forecast for details.)

Residential construction should also be strong for the next two years. In 1993, low interest rates and tight housing markets in Alaska's urban areas made for the best residential construction climate since the mid1980s. These factors, as well as increased investment in multi-family, low-income, and senior citizen housing units, should keep the residential construction sector moving along during the next two years.

The least promising sector of the industry is public sector construction, particularly statefunded projects. Low oil prices and the resulting state budget deficit have placed statefunded projects on more uncertain footing. That's not to say that the public sector won't have a significant impact on the construction industry. Medical facilities should help public construction substantially. Construction of the Alaska Native Health Center will continue and the state is planning to construct a facility to replace some functions of the Alaska Psychiatric Institute (API). The new hospital at Elmendorf will also make a substantial contribution. Also of note is the \$75 million bond package introduced for repair and rehabilitation of facilities at the University of Alaska. These projects, along with a relatively healthy highway construction budget, give construction a boost in what otherwise would be a down period for publicly-funded projects.

GHX-2, other oil industry construction will boost mining

The North Slope GHX-2 facility, a billion dollar project which employed hundreds of workers constructing the second phase of a gas handling facility at Prudhoe Bay, will exert its influence on oil-field services employment again in 1994. While this project is primarily construction work, most of the impact of GHX-2 is in oil and gas employment since oil-field services firms are the prime contractors involved. Increased activity at the pipeline terminal in Valdez and all along the pipeline corridor should also boost employment in oil-field services firms the next two years.

Unfortunately, this oil and gas industry employment boost isn't a sign of good times in the industry. The outlook for the major producers, ARCO and British Petroleum, is for more cutbacks. Lower oil prices will also take their toll in terms of industry exploration and development spending during the next two years.

In contrast to the oil and gas industry, the outlook for hard rock mining is for slight employment gains, even though hard rock mining employment is at a five-year low. The closure of Greens Creek mine in April 1993 dealt a severe blow to hard rock mining employment and no new mine in the development stages is likely to take its place soon. Except for Greens Creek reopening, the two prospects for large mine operations with the best chance of filling the void Greens Creek left are the Fort Knox project in the North Star Borough and the AJ mine in Juneau. Any major contribution to mining employment from these two projects, however, is likely to occur in 1996 or 1997. On an optimistic note, increased exploration and ore body delineation at the AJ and Greens Creek sites have put some miners back to work recently.

Services to remain a growth leader

While the mining industry will struggle, the services sector will be a catalyst for job growth through 1995. The pacesetters for growth in the services sector have been tourism-related services, professional and social services, and the health care industry. One new large hotel is coming on line and several others are either under construction or adding capacity. This virtually ensures continued job growth in this tourism-related sector.

The healthy outlook for Alaska's construction sector will keep professional services providers like architects, engineers and surveyors in demand during the next two years. Health care services, on the other hand, will slow its rapid growth pace of the past several years. The national agenda to curb health care spending is one reason for slower health care growth projections. On the other hand, demographics should play a part in the industry's growth. The elderly are Alaska's fastest growing population segment and they consume more health care services than any other demographic group.

Another portion of services which should continue to grow is business services. A big contributor to business services growth has been temporary help agencies which provide contract employees to firms. Alaska should follow the national trend to increase utiliza-

tion of temporary employees, which means this segment of services should continue growing during the next two years.

Transportation to post slow growth

In 1991 and 1992 the transportation, communications and utilities sector was a leading producer of new jobs in Alaska. Last year, this industry retrenched as some sectors grappled with changing conditions. Most notable was the struggling air transportation sector. Last year most major commercial airlines cut employment levels in an effort to return to profitability. By year's end Alaska's two largest air carriers had improved their financial situations and employment losses were being reversed. While the current picture is for small employment gains in the commercial air transportation sector, contractions could resume quickly if the carriers continue to struggle financially. One portion of the air transportation sector which has grown steadily throughout the 1990s has been air cargo. This sector has slowed during the last two years, and the outlook is for slower growth to continue.

Water transportation will be the most robust sector of the industry during the next two years. The introduction of new retailers, an upturn in the construction industry, and general population growth all point to continued good times in the water transportation industry. The tourism-related sectors of transportation will also continue to grow. Firms providing bus and ground transportation and flightseeing operations should grow in response to the increased numbers of tourists. The communications and utilities portion of the industry should also experience some modest growth, primarily due to population increases. Another transportation sector which will contribute some growth is pipeline transportation of oil. Alyeska Pipeline has indicated that its employment levels will increase slightly during the next two years for the pipeline rehabilitation construction projects that will be taking place.

Manufacturing's outlook remains bleak

Alaska's manufacturing industry was hit with another plant closure in 1993 when the Sitka pulp mill closed. This came on the heels of

sawmill closures and the Anchorage Times shutdown during the previous two years. A strong performance in the seafood industry staved off job losses in 1991 and 1992, but that ended in 1993.

The outlook for Alaska manufacturing continues to be weak, particularly in Alaska's forest products industry. Only the sawmills segment of the industry is performing well, and the future is fraught with uncertainty. The Louisiana-Pacific sawmills in the Ketchikan area appear to be on solid ground, but the fate of Wrangell's sawmill is more uncertain because its timber supply could be threatened. If the Wrangell mill lost its timber source, that would be another significant blow to Alaska's forest products industry. Perhaps ironically, the closure of the Sitka pulp mill may have placed the Ketchikan pulp mill on more stable footing. The Sitka mill's pulp log supply can be diverted for use by the Ketchikan mill, placing the Ketchikan pulp mill's timber supply problem on the back burner for the moment. In the longer term, a portion of the lost jobs in Sitka could be replaced if that plant is converted to a another manufacturing process. (For more forest products industry details, see the Southeast Alaska forecast.)

While Alaska's forest products industry is an important ingredient to the manufacturing industry forecast, the overall direction of the industry depends on a steady performance from Alaska's fishing industry. Groundfish and shellfish employment boosted wintertime seafood employment levels and was the impetus for industry employment growth. Recently, though, winter fisheries employment has declined, as processors and catchers have entered a shakeout period. Assuming that Alaska's salmon fishery remains relatively constant, a less than safe assumption concerning salmon prices, the outlook for seafood processing employment is for slight declines.

Financial sectors will hold steady, public sector will contract

The finance-insurance and real estate portion of the economy will experience some growth in the next two years. Alaska's banking sector is healthy, with even small institutions posting profits and projecting small

employment gains. On the other hand, growth is likely to be slow since the basic sectors will be sluggish and memories of the 1980s remain. Most segments of the real estate and insurance sectors will perform along the same lines with slow, steady growth.

Low oil prices will result in a decline in state and local government jobs next year, a possible exception to that trend being some local school districts. Some school districts, particularly in urban areas, are being pressured to add facilities and staff due to an increasing number of school-age children. Financial constraints may preclude this from happening though. Other segments of state and local government are also facing fiscal limitations, which make job cuts probable for the state fiscal year beginning July 1. In federal government, several agencies are already expected to downsize as part of the reinventing government initiative. Overall, the outlook for public sector jobs during the next two years is for declines.

Guessing the wild cards

Speculating on events that would throw a curve into this forecast is a little risky, but given history and what's known today, here's a "best guess" at what could change the industry employment outlook. First, any extraordinary event affecting world oil prices or Alaskan oil production would have substantial employment impacts. A runup in oil prices would brighten the outlook, especially in the public construction and public employment sectors.

While the worst of their financial struggles appear behind them, Alaska's two largest air carriers have been a cause for potential concern. If one of the carriers pulled back significantly, that would have major employment impacts in Alaska's air transportation sector. A crash in either the groundfish or salmon fishery would gut the manufacturing industry even further than projected. On the other hand, if conditions allowed the reopening of the Greens Creek mine or the Sitka pulp mill, the outlook for Alaska's mining and wood products industries would brighten significantly.

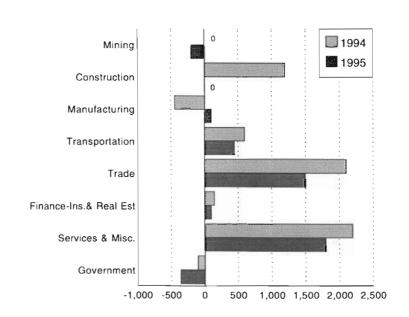
Summary: Slow steady growth, but watch for wild cards

The 1994-95 employment forecast calls for continued, although slower growth of about 2.0% per year. The retail and services sector will lead the job gains, with a healthy construction sector making a significant contribution. If projections come to pass, by 1995 Alaska will be on its eighth consecutive year of employment growth, and its fifth year of slow, steady growth.

Two factors are cause for concern in this forecast. First, Alaska's struggling basic industries make the longer term outlook, even into 1995, more uncertain than it has been in the last several years. Second, periods of extended, relatively steady employment growth are unusual in Alaska's history. So while Alaska's employment picture appears predictable now, it wouldn't be surprising if some unforeseen economic wild card changes the hand that is dealt to Alaska's economy.

Figure • 2

Services, Trade, Construction Lead Job Growth to 1995



Source: Alaska Department of Labor, Research & Analysis Section.

Retail & Construction Jobs Keep Economy Growing

by Neal Fried

n 1993 employment in Anchorage finally moved beyond its pre-1986 economic crash levels. During the next two years, Anchorage's economy will build on this base to reach new highs, as another 4,100 jobs are forecast to be added to its work force. A 2.6% rate of growth is forecast for 1994, mirroring 1993. (See Figure 1.) Unlike 1993, however, 1994's growth will be led by retail trade. (See Table 1 and Figure 2.) Construction and services will also be important sources of employment increases, as they were in 1993. It is anticipated that by 1995 some of this momentum will be lost as the retail boom slows and the state's tenuous fiscal picture begins to take its toll.

Under a number of circumstances this forecast could easily be derailed. Looking at history, Alaska's economy is forever delivering surprises. There is one known factor that could cause a dramatically different outcome—the state's present fiscal picture. This forecast assumes legislators will trim the operating budget and sharper cuts will affect the capital budget.

The city's basic sectors will take a back seat

One peculiar element in this two-year forecast is the fact that little of the economic stimulus will come from Anchorage's basic sectors. Outside of tourism and some of the construction activity, few basic-sector employers will contribute to Anchorage's expanding work force. Anchorage's largest basic industry, the public sector, will at best remain flat and could easily lose some ground. The military's presence will shrink with the downsizing of Fort Richardson. Low prices will keep the oil industry in check. Without very much help from these primary sectors, how can Anchorage's economy grow?

Retail trade will lead the way

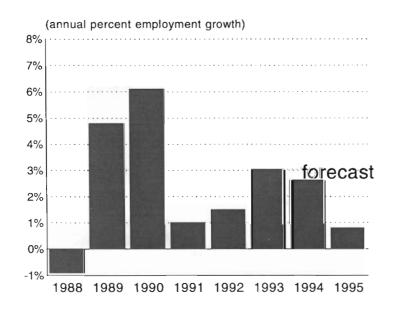
In 1994, retail trade's employment numbers are going to dominate the picture. Although several new retailers opened their doors in 1993, most of them only did so near the end of the year. They include Kmart, Fred Meyer, Pace (now Sam's Club), and Toys "R" Us, along with the expansion of a number of other retailers. The 1994 employment numbers will get an important boost from these new retailers because it will be the first full year their employment will be counted.

There will also be new additions in 1994. Two new Wal-Marts and a Kmart will open their doors in early 1994, boosting retail employment by another 650 jobs. In late 1994, Kmart plans to open three specialty stores-Office Max, Sports Authority and Border Books-which will add another 200 jobs to retail. Other retailers and eating and drinking places will be opening or expanding in 1994, further augmenting the industry's numbers.

Neal Fried is a labor economist with the Research & Analysis Section, Administrative Services Division, Alaska Department of Labor. He is located in Anchorage.

Figure • 1

Anchorage's Employment Will Continue to Grow



Source: Alaska Department of Labor, Research and Analysis Section

Anchorage Nonagricultural Wage & Salary Employment Forecast 1994-1995

	1992 Annual Average	1993 Annual Average	Percent Change 92-93	1994 Annual Average	Absolute Change 93-94	Percent Change 93-94	1995 Annual Average	Absolute Change 94-95	Percent Change 94-95
Total Nonag. Wage & Salary	113,800	117,200	3.0	120,300	3,100	2.6	121,300	1,000	0.8
Goods-producing	10,800	11,300	4.6	11,800	500	4.4	11,600	-200	-1.7
Mining	3,400	3,300	-2.9	3,100	-200	-6.1	3,000	-100	-3.2
Construction	5,400	6,100	13.0	6,800	700	11.5	6,700	-100	-1.5
Manufacturing	2,000	1,900	-5.0	1,900	0	0.0	1,900	0	0.0
Service-producing	103,100	105,900	2.7	108,500	2,600	2.5	109,700	1,200	1.1
Transportation	12,000	12,400	3.3	12,700	300	2.4	12,900	200	1.6
Trade	26,200	26,200	0.0	27,500	1,300	5.0	28,100	600	2.2
Wholesale Trade	5,800	5,800	0.0	5,900	100	1.7	5,900	0	0.0
Retail Trade	20,400	20,400	0.0	21,600	1,200	5.9	22,200	600	2.8
Finance-Ins. & Real Estate	6,500	6,800	4.6	6,900	100	1.5	6,900	0	0.0
Services & Misc.	29,900	31,200	4.3	32,000	800	2.6	32,700	700	2.2
Government	28,400	29,400	3.5	29,400	0	0.0	29,100	-300	-1.0
Federal	11,200	11,800	5.4	11,600	-200	-1.7	11,500	-100	-0.9
State	8,100	8,200	1.2	8,100	-100	-1.2	7,900	-200	-2.5
Local	9,100	9,500	4.4	9,700	200	2.1	9,700	0	0.0

Can the local economy absorb all of this new retail growth? The short answer is probably not. Given the present economic climate there certainly will be attrition. Some retailers will end up closing their doors and others will curtail their operations. There are already signs of this happening. If Anchorage's basic industries were healthier, absorption would be easier and retail growth would be more vigorous than forecast. In the longer run, the health of this industry will be determined by the health of the state's basic industries.

Construction will remain strong

The momentum for construction growth that began in 1993 will carry forward into 1994, although the mix may be slightly different. The commercial side of construction will taper off since most of the new large retail outlets are built and the Prince Hotel is nearing completion. On the other hand, public construction should gain momentum. The new \$160 million Alaska Native Medical Center, Anchorage's single largest building project, will move into full swing this year. It has a 1996 completion date. The new \$40 million court house also will move into its major construction phase in 1994, with a 1995 com-

pletion date. Two federal agencies—the FBI and Health and Human Services—are also erecting new office buildings in 1994. And the Air Force is slated to begin work on a \$160 million hospital at Elmendorf.

School construction could provide a big boost beginning in 1995 if voters approve a \$170 million bond package. The school district is already scheduled to build a new elementary school this year in Eagle River along with a number of additions. Highway construction in the Anchorage area is likely to be similar to year-ago levels. The biggest projects will be along the Seward Highway.

Residential construction is expected to perform at levels close to 1993, when 1,194 housing units were permitted in Anchorage. This was the largest number since 1985. Some negatives for the housing market are rising prices, more economic uncertainty, and rising interest rates. The strengths are low vacancy rates, relatively low interest rates and strong demand. The expectation of higher interest rates in the future could spur on present demand. On the other hand, the market could easily be spooked by bad news coming out of Juneau or the oil industry.

Subtotals may not add due to rounding.

Government includes teachers in primary and secondary schools and personnel employed by the University of Alaska

Source: Alaska Department of Labor, Research & Analysis Section.

It should be a good year for visitors

The present airline and cruise ship fare wars are a plus for the state's visitor industry. Cheap gasoline is also a positive for the segment of Alaska's visitor industry that depends on road traffic. A rebounding national economy can't hurt. Healthy sports fisheries and new hotels around the state also bode well for growth. The number of older Americans keeps growing—one of the most important segments of the state's visitor population. There is little that could stop this industry from continuing to expand during the next two years.

The opening of the new 300-room Prince Hotel in Girdwood in August will be a major event for the industry. It represents the biggest statewide effort yet to put winter tourism on the map.

Anchorage's largest private sector employer, services, is forecast to continue expanding during the next two years. Healthy visitor seasons will be one ingredient to its success. For example, the Alyeska Resort reports that the opening of the Prince Hotel will mean its staff levels could grow to 300 by the summer of 1995. Business services should augment this industry's growth as the trend continues for contract labor and temporary help services. Health services' strong growth of past years is likely to taper off some as the hospitals continue to trim their staffs.

Moderate growth will keep air transportation aloft

No dramatic changes for Anchorage's air transportation industry are predicted to take place during the forecast horizon. Steady increases in passenger and cargo traffic will help air transportation grow moderately. Both domestic and international passenger traffic should grow. Low air fares and strong visitor seasons will help keep the planes full. The number of international charters from Europe to Anchorage will increase in the summers.

The oil patch outlook is bearish

Low oil prices during the past seven months are putting a crimp on the industry. Both of the state's major oil producers, Atlantic Rich-

field and British Petroleum, headquartered in Anchorage, are revising their capital spending downwards. Exploration schedules are smaller than 1993's. Given the present environment, producers' employment will decline during the forecast horizon.

A decline in oil field services employment might not follow, however, because a major oil pipeline rehab project may help prop up their numbers. No dollar amount has yet been released, but hundreds of jobs will be generated by this work. Employment with Alyeska Pipeline—which is counted in transportation—will grow as a result, along with construction contractors, oil field service firms, engineering firms and others. Most of this work will be performed outside of Anchorage. Since Anchorage is home to most of the firms performing the work on this project, however, it will be a major beneficiary of this activity.

Anchorage can no longer depend on the public sector

Although public sector employment is often considered synonymous with security and never-ending growth, these adages may prove to be different in the future.

At the federal level the single largest blow will be the downsizing of Fort Richardson. By October 1994, 2,059 of the Fort's 4,149 troops will be gone. The military announced that civilian employment on the base will not be affected. A reduction in force of this magnitude, however, will eventually affect the civilian employment.

Possibly more important is the streamlining taking place in the federal government. Part of this process includes reducing the size of the federal government's work force. The number of jobs to be lost in Alaska is still unknown, but few departments will get by unscathed. It appears the federal regional service centers will be most affected by these reductions. This could mean Anchorage will feel the brunt of these declines. Most of these reductions will not be felt until 1995. The Department of Interior's Mineral Management Service in Anchorage, however, will cut its staff of 150 by more than 50 percent by October 1994.

At the state government level the story is not altogether different. With the state struggling with a \$2 billion deficit, there are pressures to reduce the size of state government. It is therefore likely that during the next two years state government employment will drift downwards. University of Alaska will be under similar pressures. Its employment, however, is likely to be affected less.

Since some of the same revenues which fuel the state sector do the same for Anchorage's municipal government and school district, their fiscal picture is also clouded. The city's 1994 budget was kept even with 1993 levels, assuming it would receive the same level of revenue sharing from the state as in 1993. There are strong indications, however, this may well be an erroneous assumption. The only reason local government is not forecast to lose ground in 1994 is because the school district's enrollments are predicted to continue growing. In turn, this may force the school district to hire additional staff, which could offset any declines the municipal government experiences.

It will get harder to find a "good" job

The fact that the economy will be generating thousands of new jobs over the next two years is good news for job seekers. The bad news is that better-than-average paying jobs are going to be harder to find. Retail and services are two of the three industries forecast to contribute the most jobs, and both pay below-par wages. In 1993 the average monthly wage for retail was \$1,553 and for services it was \$2,084. This compares to \$2,792 for the overall monthly industry wage. Construction's above-average wage of \$3,746 will partially offset this dismal wage picture. These lower wages will also likely keep income growth to a minimum.

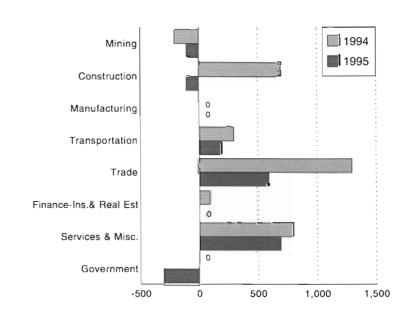
Summary: Retail, construction and services lead the way

Over the next two years Anchorage's wage and salary work force should grow by approximately 4,100 jobs. The mix of new jobs will be somewhat different from last year. Retail trade, services and construction will be responsible for most of the employment growth. Tourism looks like it is poised to contribute additional stimulus to the economy. The major oil pipeline rehab project Alyeska is undertaking will help boost business activity in Anchorage.

Few of Anchorage's basic sector employers such as oil, government and the military will be anteing up jobs. In some cases they will actually become a drag on the local economy. Low oil prices will keep the oil industry in the doldrums. Cuts in troops at Fort Richardson will shrink the military's role in Anchorage's economy. A poor fiscal picture at the state level will likely cause both state and local government employment numbers to drift downwards.

Figure • 2

Job Growth in Anchorage Will be Uneven in 1994-1995



Source: Alaska Department of Labor, Research and Analysis Section.

Mixed Job Growth in Fairbanks' Future

by Holly Stinson

airbanks grew at a 1.7% pace in 1993, adding 500 jobs to the economy. The employment forecast for 1994-95 calls for growth rates of 2.0% and 1.0% respectively. (See Table 1 and Figure 1.) The economy should add 550 new jobs in 1994 and then just 300 in 1995. Employment growth will be moderate, with most industries adding very few jobs and some adding none at all. (See Figure 2.) As in 1993, most of the job increases will be on the services-producing side of the economy. Unlike 1993, the public sector is not expected to contribute much to Fairbanks' employment growth this year or next.

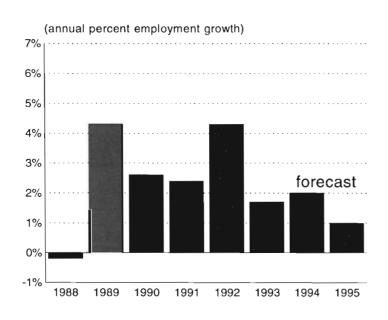
Holly Stinson is a labor economist with the Research & Analysis Section, Administrative Services Division, Alaska Department of Labor. She is located in Anchorage.

Putting the squeeze on government budgets

Why won't the public sector continue to grow as it has in the past? One reason is that population growth should slow. As Fort Wain-

Figure • 1

Fairbanks Will Add Jobs at Moderate Rate



Source: Alaska Department of Labor, Research and Analysis Section.

wright downsizes the 6th Light Infantry from a division to a brigade, 600 soldiers, plus dependents, will leave. Partially offsetting this loss at Fort Wainwright will be a net gain of fewer than 100 personnel at Eielson Air Force Base. Also, if the U.S. economy continues improving there would likely be fewer people migrating into the area than Fairbanks has seen in recent years. And slower population growth would mean less pressure on the public sector to provide additional services.

The other reason for little or no public sector growth is the budget squeezes occurring at the federal, state and local levels of government. Whether or not there is a larger populace demanding more public services, government at all levels simply cannot afford to provide much in the way of additional services. The federal government's streamlining program should keep federal jobs in Fairbanks from increasing in 1994, and sliding some by 1995.

Assuming the state's budgets will be lower, a small increase of 25 jobs in 1994 and none in 1995 are forecast for Fairbanks. This takes into account some existing job growth at the University of Alaska through the current fiscal year ending June 30. At the local level, school district enrollment has been increasing about 1.5% annually. While the forecast includes some additional staff to handle more students, this is a best case scenario.

Tourists will boost services and transportation

With a slower population gain, demand for personal services such as health care and entertainment should increase at a slower rate. Growth in personal income, which also has a bearing on demand for services, has been sluggish. These are two reasons services jobs will increase but at a slower rate. This forecast calls for 200 new jobs in each of the next two years.

Fairbanks North Star Borough Nonagricultural Wage & Salary Employment Forecast 1994-1995

	1992 Annual Average	1993 Annual Average	Percent Change 92-93	1994 Annual Average	Absolute Change 93-94	Percent Change 93-94	1995 Annual Average	Absolute Change 94-95	Percent Change 94-95
Total Nonag. Wage & Salary	29,150	29,650	1.7	30,250	550	2.0	30,550	300	1.0
Goods-producing	2,650	2,600	-1.9	2,700	100	3.8	2,725	25	0.9
Mining	550	550	0.0	650	100	18.2	550	-100	-15.4
Construction	1,500	1,450	-3.3	1,450	0	0.0	1,550	100	6.9
Manufacturing	600	600	0.0	600	0	0.0	625	25	4.2
Services-producing	26,500	27,100	2.3	27,550	450	1.7	27,825	275	1.0
Transportation	2,100	2,150	2.4	2,200	50	2.3	2,250	50	2.3
Trade	6,650	6,750	1.5	6,850	100	1.5	6,875	25	0.4
Wholesale Trade	800	800	0.0	800	0	0.0	800	0	0.0
Retail Trade	5,850	5,950	1.7	6,050	100	1.7	6,075	25	0.4
Finance-Ins. & Real Estate	1,050	1,050	0.0	1,075	25	2.4	1,075	0	0.0
Services & Misc.	6,450	6,700	3.9	6,900	200	3.0	7,100	200	2.9
Government	10,250	10,450	2.0	10,525	75	0.7	10,525	0	0.0
Federal	3,250	3,300	1.5	3,300	0	0.0	3,250	-50	-1.5
State	4,200	4,250	1.2	4,275	25	0.6	4,275	0	0.0
Local	2,800	2,900	3.6	2,950	50	1.7	3,000	50	1.7

A good portion of the services industry is impacted by tourism. Hotel employment got a boost in 1993 when the new Princess hotel opened; a full year of this facility's employment will add to the job count in 1994. A private developer may build a smaller, 75-room hotel, along with an RV park and restaurant, later in 1994 on land leased from the Alaska Railroad. A full year of employment at this new hotel won't be counted until 1995.

A strong tourist industry will keep Fairbanks' services sector healthy in 1994-95. It should also contribute to small gains in transportation jobs as it has in prior years. Air transportation, which accounted for many new jobs in recent years, has leveled off for now. Efforts to attract new cargo and/or passenger traffic, though, could once again mean new jobs in this sector.

Construction jobs remain steady

This forecast calls for no further job loss in the construction industry in 1994; construction lost 3.3% or 50 jobs last year. Several ongoing projects should allow this industry to maintain 1993 levels of employment. The \$30 million natural science building at the university, and some new facilities at Poker Flat, are among the biggest projects on the 1994 horizon for Fairbanks.

Housing projects begun last year also will keep construction workers busy in 1994. At Eielson Air Force Base, work will finish this summer on converting 8-plexes to 4-plex units; a new housing project also will continue. Alaska Housing Finance Corporation has low-income and senior housing projects underway in Fairbanks.

If the clean coal project at Healy begins this year, it could provide job opportunities for Fairbanks residents. Closer to Fairbanks, the proposed Fort Knox gold mine is waiting for a wetlands permit from the Army Corps of Engineers. If it issues one soon, some preliminary construction work could get under way this summer. Next year, however, looks firmer for a construction work force of 200 at the Fort Knox project (during the six-month construction season). The construction phase will take two years, so mining jobs wouldn't materialize until 1997 at the earliest.

Subtotals may not add due to rounding.

Government includes teachers in primary and secondary schools and personnel employed by the University of Alaska

Source: Alaska Department of Labor, Research & Analysis Section. The jump in mining jobs forecast for 1994 is in the oil and gas portion of the mining industry. Fairbanks will see a boost in jobs associated with the oil pipeline rehab and code compliance project in 1994. Since it is currently slated to be a one-year project, these jobs should then disappear in 1995.

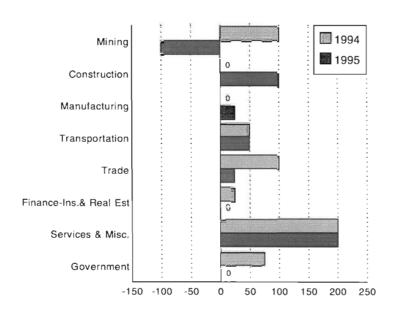
Fairbanks' retail boom heads south

Fairbanks led the way in Alaska's recent retail boom, beginning with the opening of a new Sears and a Fred Meyer in late 1991. On their heels came Pace and Valu Village in 1992, and Kmart in 1993. Wal-Mart and Carrs Foods would have followed in 1994 were it not for a denial to lease land from the University of Alaska. For now the retailers have turned their attention south to Anchorage, the Kenai Peninsula, Juneau and rural areas.

In 1993 Fairbanks' retail employment did not grow as much as the new stores' job count would dictate. This points to a decline in employment with smaller, established retail

Figure • 2

Where Fairbanks' Job Growth Will Be in 1994-1995



stores. Increasing competition may mean stagnant or declining job counts in the next two years. Since Kmart opened late in 1993, though, this forecast still calls for a net increase in retail employment in 1994. It does not allow, however, for an increase as large as the total new jobs at Kmart would call for. If either Wal-Mart or Carrs went ahead with a new Fairbanks store in 1994 or 1995, the forecast would change. Another aspect of retail trade, eating and drinking establishments, did well in 1993 and should contribute some job growth over the next two years also.

Summary

The forecast calls for an overall growth rate in Fairbanks of 2.0% in 1994, slowing to 1.0% in 1995. This means an additional 550 and 300 jobs in the next two years in Fairbanks' economy. Services, the industry with the strongest growth in 1993, will continue to add jobs but at a slower pace. Other industries that should gain employment in Fairbanks are transportation and retail trade. The oil industry should have more jobs in 1994 but they will disappear by 1995 as the pipeline rehab project is completed.

Unlike previous years, the public sector is not forecast to be a job generator in the future, as all levels of government struggle to stretch budgets over declining revenue. By 1995 Fairbanks will likely have fewer federal and possibly state public servants. While the public sector may shrink, the private sector is forecast to keep creating new jobs or, at worst, hold even with its current employment.

Source: Alaska Department of Labor, Research and Analysis Section.

Southeast Inches Ahead

by Tom Lane

mployment grew slowly (and fitfully) in Southeast in 1993 (1.0%), and the slow pace will continue with increases of 0.8% in 1994 and 1.1% in 1995. (See Table 1 and Figure 1.) These forecasts anticipate continued strength in tourism, construction, services and retail trade, as well as firm seafood processing employment, and only minor cutbacks in government jobs. (See Figure 2.) They assume that the Wrangell sawmill will not close and that the Ketchikan pulp mill has gained some stability. They also assume that exploration activity at Juneau's Greens Creek and AJ mines will remain strong but development will not take place during the forecast period. Moreover, major employment impacts from any conversion of the closed pulp mill in Sitka to fiberboard production are not likely to occur until after 1995.

gold prices is fruitless. Nevertheless, probably the safest assumption is that prices will stay at roughly current levels through 1995. Demand for gold is strong but inflation (good for gold) remains low. Moreover, the Federal Reserve Bank may be specifically targeting gold prices as an indicator of future inflation. If so, major increases in gold prices will lead to increased interest rates which in turn could dampen gold prices. The company has said it can operate the AJ mine at today's prices but its sister development, the Kensington mine, needs a price of over \$400 per ounce. In any case, the forecast assumes that the AJ permit process and associated court actions will delay the full construction phase until at least the end of 1995.

Tom Lane is a labor economist with the Research & Analysis Section, Administrative Services Division, Alaska Department of Labor. He is located in Juneau.

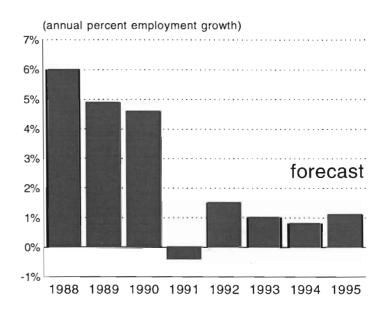
Mining—recovering from Greens Creek closure

Mining employment has come back considerably since the shutdown of the Greens Creek mine last year, but the new employment is for exploration not production. The Greens Creek mine is attempting to define its ore body and will conclude a feasibility study early in 1994. If the investing companies agree that development looks promising, the mine could then gradually shift into production. Zinc is the most important metal for the mine, although silver is also important and gold and lead are significant. Major improvement in zinc prices probably awaits a recovery in the Japanese and European economies and, possibly, a cutback in noneconomic production in Europe. The investing companies will not just be looking at current prices but at future trends when evaluating production feasibility and a longer term perspective should help the mine's chances.

The timing of AJ gold mine development and production is more complex and depends both on prices for gold and on the ability of Echo Bay Mines (the developer) to obtain permits. Trying to predict the direction of

Figure • 1

Continued Slow Growth for Southeast Employment



Source: Alaska Department of Labor, Research and Analysis Section.

Southeast Alaska Nonagricultural Wage & Salary Employment Forecast 1994-1995

	1992 Annual Average	1993 Annual Average	Percent Change 92-93	1994 Annual Average	Absolute Change 93-94	Percent Change 93-94	1995 Annual Average	Absolute Change 94-95	Percent Change 94-95
Total Nonag. Wage & Salary	34,200	34,550	1.0	34,825	275	0.8	35,225	400	1.1
Goods-producing	6,000	6,050	0.8	5,950	-100	-1.7	5,975	25	0.4
Mining	350	200	-42.9	200	0	0.0	225	25	12.5
Construction	1,200	1,500	25.0	1,550	50	3.3	1,500	-50	-3.2
Manufacturing	4,500	4,350	-3.3	4,200	-150	-3.4	4,250	50	1.2
Seafood Processing	1,400	1,500	7.1	1,550	50	3.3	1,525	-25	-1.6
Forest Products 1/	2,800	2,550	-8.9	2,325	-225	-8.8	2,375	50	2.2
Service-producing	28,150	28,500	1.2	28,875	375	1.3	29,250	375	1.3
Transportation	2,850	2,900	1.8	2,950	50	1.7	3,000	50	1.7
Trade	5,800	6,000	3.4	6,225	225	3.8	6,425	200	3.2
Wholesale Trade	550	550	0.0	550	0	0.0	525	-25	-4.5
Retail Trade	5,200	5,450	4.8	5,675	225	4.1	5,900	225	4.0
Finance-Ins. & Real Estate	1,200	1,250	4.2	1,275	50	2.0	1,300	25	2.0
Services & Misc.	5,650	5,900	4.4	6,100	200	3.4	6,300	200	3.3
Government	12,700	12,450	-2.0	12,325	-125	-1.0	12,225	-100	-0.8
Federal	2,200	2,050	-6.8	2,025	-25	-1.2	2,000	-25	-1.2
State	5,600	5,450	-2.7	5,400	-50	-0.9	5,350	-50	-0.9
Local	4,900	4,950	1.0	4,900	-50	-1.0	4,875	-25	-0.5

1/ Includes Pulp Mills as well as Lumber and Wood Products.

Subtotals may not add due to rounding.

Government includes teachers in primary and secondary schools and personnel employed by the University of Alaska.

Source: Alaska Department of Labor, Research & Analysis Section.

Another good year for construction

Last year, construction employment in Southeast reached its highest level since 1985. This year should see a small expansion of construction employment that could taper off in 1995. The new Kmart in Juneau will be finished in April and construction of the new Carrs will begin this year, with completion expected by November. Major road projects in Juneau, Sitka, Petersburg, Wrangell and Ketchikan will also be underway this year. The state hired a Ketchikan construction company (Ty-Matt) to repair and operate the Ketchikan shipyard. The yard has now received the contract to overhaul the Alaska ferry Malaspina. If successful, the state will transfer more ferry maintenance to Ketchikan. (Most maintenance is now done outside of Alaska, except for some in Seward.)

Low vacancy rates and still-low interest rates should make for a strong residential construction season in Juneau, assuming no massive layoffs of state employees. Construction will also begin on a 67-unit senior citizens' apartment complex. The Ketchikan residential market is also tight but supply and cost of land may moderate development. If residents feel more assured about the im-

mediate future of the pulp mill this year, more residential construction may occur. Individual residential construction in Sitka will probably be limited because the community is still dealing with the pulp mill closure. Sheldon Jackson College, however, has turned over land for a low income housing project with 45 units (mostly single family, with a few duplexes). The project will provide about 25 jobs for up to two years.

While 1994 will be another good year for construction, it is difficult to say what lies on the horizon in 1995 and the forecast numbers could be optimistic. If the AJ mine started up earlier than forecast, construction employment could increase substantially.

Forest products—is this the bottom?

The last year has been bumpy for the forest products industry in Southeast. Restricted timber supplies and weak pulp prices led to an extended maintenance shutdown of the Ketchikan pulp mill and to the complete closure of the Sitka pulp mill. Pulp prices show some signs of improving, but are likely to remain weak during the forecast period. Moreover, supply remains a problem and the Sitka mill is not likely to reopen as a pulp

mill (but a surprise is always possible). With Forest Service approval, it may be reborn as a fiberboard plant but without significant employment impact during the forecast period.

Lumber has been a different story and prices should remain strong over the forecast period. Sawmill employment will be solid if timber supply problems do not worsen. For the first time, the sawmills are selling significant amounts of lumber into the Pacific Northwest market. One problem overhangs the sawmill in Wrangell: the Forest Service has threatened to cancel its long-term contract with the Alaska Pulp Corporation (APC) unless the company develops plans to reopen the Sitka mill. The company has asked the Forest Service to maintain the contract while it studies the feasibility of conversion to fiberboard production. APC says that without its contract, it might have to shut the Wrangell mill.

In Ketchikan, pulp mill employment now seems more stable, although the owner, Louisiana-Pacific Corporation, announced its intent to sell a majority stake in the mill. The company received approval for a cut on Prince of Wales and the Forest Service has been working to assure a three-year supply of timber for the company.

This year we have not treated pulp mill jobs separately but have forecast employment in a broad forest products category that includes pulp mills, sawmills and logging. A separate forecast is no longer appropriate because it requires predictions of employment at a single plant of a single company (the Ketchikan pulp mill). If the Sitka pulp mill reopened as a manufacturer of fiberboard, its employment would not be included in the pulp mill category.

Seafood processing—weak prices; strong employment

Once again, the expectation is for favorable salmon runs in Southeast, but poor prices. While harvesters and processing companies will continue to be pressed financially, seafood processing employment may increase slightly. Nonetheless, poor prices and world oversupply will continue to plague the in-

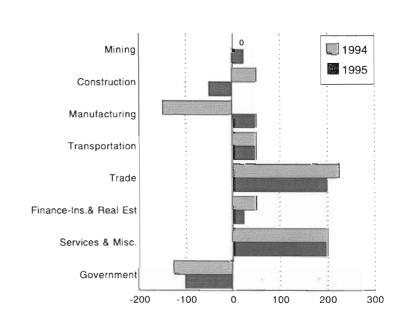
dustry. The Japanese economy, now in recession, should improve—a positive factor for fisheries—but available supply has increased so much that prices are not likely to rebound to past levels. Capitalizing on niche markets offers some promise, at least at a small scale. Taku Smokeries in Juneau is expanding its fish processing business into a restaurant and visitor center to capture the ever increasing stream of cruise ship tourists.

Tourism—no limit? Services and retail trade—job generators

Tourism, especially cruise ship tourism, will continue to grow as more and more large ships replace smaller ones and more cruise companies enter the Alaska market. In 1993, the region had slightly over 300,000 cruise ship visitors, but expects at least 350,000 this year and 400,000 in 1995. Ferry visitors will increase also. Only one ferry will make the run to Bellingham, Washington. Three, rather than two, will run to Prince Rupert, decreasing turnaround time and increasing effective capacity.

Figure • 1

Where the New Jobs Will Be in Southeast, 1994-1995



Source: Alaska Department of Labor, Research and Analysis Section.

Growth in tourism will impact several industry groups. Incremental growth in the transportation sector will accommodate more tourists. Water transportation employment will show some decline in the near term because of the Sitka mill shutdown.

Tourism will also have an impact on segments of the retail trade and services industries. A full year of employment at the new Price-Costco outlet in Juneau and the opening of a Kmart and Carrs there will also help to boost average annual retail employment in 1994 and 1995. Significant growth in services employment should continue in the future.

In the health care portion of services, hospitals may show some employment declines. Increased outpatient and home care, along with competition from out-of-state hospitals, is pressuring the region's hospitals. Although most Southeast hospitals are municipally operated and included in government employment, those in Ketchikan and Mount Edgecumbe (Sitka) are privately operated.

Government cutbacks, but no massive layoffs

The federal government, despite the emphasis on "reinventing government" and increasing efficiency, should suffer only minor job cutbacks. The U.S. Forest Service, a major employer in Southeast, faces considerable staff cutbacks in other western states. Alaska will hardly be affected, although Juneau headquarters staff may decline slightly.

It is impossible to predict what will emerge from this year's session but the legislature does not seem to want massive layoffs. The legislature could act more aggressively, however, especially if oil prices remain low during the 1995 session.

Local government will feel the pinch of budget cutbacks with an expected 10-15 percent cut in state aid to municipalities. The three

largest communities in the region are all contemplating teacher layoffs. While some tax increases may offset part of the cuts in state aid, service cutbacks are likely.

Summary: slow growth likely, but hazards ahead

Slow growth for Southeast is a tenuous forecast because it depends on guesses about political decisions or specific decisions by individual firms. The growth expected in retail, services, and construction (at least for 1994) is most certain because many of the relevant decisions have already been made: the cruise lines have new, larger vessels, Kmart's Juneau store is almost complete, Carrs has committed to building a store, and so forth. Mining employment seems secure for this year for exploratory activity, but is more uncertain in 1995. If the AJ mine receives its permits earlier than expected and construction begins, 300 more jobs could be added to Juneau's economy in short order. The Greens Creek mine, despite its plans, could also begin production sooner than forecast if deposits look promising.

Forecast stability for the forest products industry depends on U.S. Forest Service decisions, and for pulp, on market stability (the market for lumber is very solid). Particularly at risk is the Wrangell sawmill, but the Ketchikan pulp mill is not entirely secure. The forecast for the government sector includes only minor cutbacks, but the legislature could always force dramatic cuts in both state and local government employment. The prediction of only minor federal government employment reductions, however, seems safe. Greater cuts might occur, but the timing for them would likely extend beyond the forecast period.

The forecast of increased seafood processing employment despite lower prices could easily be off base if predicted strong salmon runs don't occur or if prices go so low that processing fish no longer makes any sense.

February Figures Flat, Except Fish

by John Boucher

xcept for winter fisheries activity, Alaska's employment and unemployment statistics changed very little in February. (See Figure 1.) The statewide unemployment rate dropped four-tenths of a percentage point in February to 9.9%. Three-quarters of the drop in Alaska's unemployment rate was attributed to winter fisheries. The area most dramatically affected was Kodiak. That borough's unemployment figure moved a phenomenal 10 and one-half percentage points. dropping from 17.5% in January to 7.0% in February. (See Table 4.) The winter fishery also affected Southwest Alaska, where nearly 3,000 jobs were added at seafood processing plants in February. (See Table 3.)

February's seafood processing employment statistics eased concern about the dramatic year-to-year drop-off in employment and hours worked that appeared in January's numbers. February's seafood processing employment rebounded strongly, moving close to year-ago levels. In addition, the average weekly hours worked in seafood plants more than doubled, surpassing last year's level. Put together, these numbers indicate that February's catch kept Alaskan seafood processing workers in demand and extremely busy. (See Table 2 and Figure 2.) In retrospect, the drop in January's statistics was probably due to a late-starting fishery, not a crash in the industry. However, employment generated by this year's winter fishery appears to be below last year's level. This in turn makes a decline in overall fish processing employment for 1994 a strong probability.

Outside of areas affected by the winter fishery, employment increased slightly and unemployment fell marginally. Several signs were evident that the economy had begun to shake off its winter slumber. The construction industry added 600 jobs, primarily on the North Slope and at the Alyeska pipeline terminal. The project to address electrical code violations at the pipeline terminal got underway, helping boost Valdez construc-

tion employment. Meanwhile, the full scope of rehabilitation work on the pipeline itself has yet to be determined. However, it is evident that this project will keep construction and oil-field services firms busy during the coming construction season, and possibly into next season.

February employment gains in other industries, particularly services, were also a spinoff of the pipeline rehab project. Business services, in particular temporary help agencies and firms providing heavy equipment rentals, showed an increase in jobs accompanying the boost in construction activity.

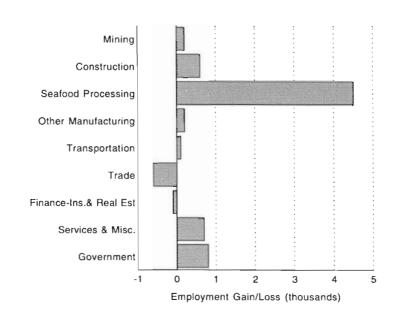
Unfortunately, the jump in oil-related construction isn't a sign of recovery in Alaska's oil patch. Consolidation is still the operative word for Alaska's major players. The most recent example of oil industry consolidation

John Boucher is a labor economist with the Research & Analysis Section, Administrative Department of Labor. He is located in Juneau.

Services Division, Alaska

Figure • 1

Seafood Leads February Job Gains



Source: Alaska Department of Labor, Research & Analysis Section.

Nonagricultural Wage and Salary Employment by Place of Work

Alaska						Municipality of A	nchora	ge			
	p/	r/		_	es from		р/`	r/		_	s from
with what for the water programmer and	2/94	1/94	2/93	1/94	2/93		2/94	1/94	2/93	1/94	2/93
Total Nonag. Wage & Salary	245,000	238,600	238,200	6,400	6,800	Total Nonag. Wage & Salary	114,700	114,700	112,000	0	-,
Goods-producing	34,800	29,300	33,900	5,500	900	Goods-producing	9,600	9,600	9,300	0	300
Mining	9,400	9,200	9,600	200	-200	Mining	3,200	3,100	3,400	100	-200
Construction	9,700	9,100	8,000	600	1,700	Construction	4,900	4,900	4,300	0	600
Manufacturing	15,700	11,000	16,300	4,700	-600	Manufacturing	1,500	1,600	1,600	-100	-100
Durable Goods	1,900	1,700	2,000	200	-100	Service-producing	105,100	105,100	102,700	0	2,400
Lumber & Wood Products	1,400	1,100	1,500	300	-100	Transportation	11,900	11,800	11,800	100	100
Nondurable Goods	13,800	9,300	14,300	4,500	-500	Air Transportation	4,400	4,400	4,400	0	0
Seafood Processing	10,500	6,000	10,700	4,500	-200	Communications	2,400	2,300	2,300	100	100
Pulp Mills	500	500	900	0	-400	Trade	25,500	26,000	24,700	-500	800
Service-producing	210,200	209,300	204,300	900	5,900	Wholesale Trade	5,700	5,900	5,700	-200	0
Transportation	21,500	21,400	21,300	100	200	Retail Trade	19,800	20,100	19,000	-300	800
Trucking & Warehousing	2,700	2,700	2,800	0	-100	Gen. Merch. & Apparel	3,800	3,900	3,000	-100	800
Water Transportation	1,600	1,500	1,500	100	100	Food Stores	3,000	3,100	3,100	-100	-100
Air Transportation	7,000	7,000	7,000	0	0	Eating & Drinking Places	6,600	6,600	6,700	0	-100
Communications	3,700	3,700	3,600	0	100	Finance-Ins. & Real Estate	6,800	6,900	6,500	-100	300
Trade	46,500	47,100	44,200	-600	2,300	Services & Misc.	31,000	30,700	30,300	300	700
Wholesale Trade	7,800	7,900	7,600	-100	200	Hotels & Lodging Places	2,200	2,200	2,300	0	-100
Retail Trade	38,700	39,200	36,600	-500	2,100	Health Services	6,300	6,400	6,200	-100	100
Gen. Merch. & Apparel	7,500	7,900	6,000	-400	1,500	Government	29,900	29,700	29,400	200	500
Food Stores	6,400	6,500	6,600	-100	-200	Federal	11,600	11,700	11,600	-100	0
Eating & Drinking Places	12,400	12,300	12,100	100	300	State	8,500	8,300	8,200	200	300
Finance-Ins. & Real Estate	11,100	11,200	10,600	-100	500	Local	9,800	9,700	9,600	100	200
Services & Misc.	55,300	54,600	53,700	700	1,600		,		,		
Hotels & Lodging Places	4,400	4,300	4,300	100	100						
Health Services	12,400	12,400	12,000	0	400						
Government	75,800	75,000	74,500	800	1,300	F-75 (3 CC) 741 (3 FH)					
Federal	19,500	19,500	19,400	0	100						1
State	22,100	21,600	21,800	500	300			SALES OF THE			
Local	34,200	33,900	33,300	300	900						
DVUI	04,200	00,000	00,000	300	300	CONTRACTOR OF THE PARTY OF THE					

Table•2

Alaska Hours and Earnings for Selected Industries

	Avera	ge Weekly	Earnings Average		ge Weekly	ge Weekly Hours		Average Hourly Earn	
	p/	r/			r/		p/	1:/	
	2/94	1/94	2/93	2/94	1/94	2/93	2/94	1/94	2/93
Mining	\$1,294.99	\$1,215.07	\$1,221.21	52.9	48.7	51.9	\$24.48	\$24.95	\$23.53
Construction	1,007.72	1,029.00	1,027.07	42.7	42.0	43.1	23.60	24.50	23.83
Manufacturing	571.62	396.52	493.30	62.2	34.6	53.1	9.19	11.46	9.29
Seafood Processing	561.20	271.54	465.17	71.4	33.9	60.1	7.86	8.01	7.74
Trans., Comm. & Utilities	643.77	660.56	628.14	34.5	35.4	34.8	18.66	18.66	18.05
Trade	367.42	371.15	361.61	32.4	32.5	32.2	11.34	11.42	11.23
Wholesale	597.55	609.22	562.12	37.3	38.1	37.6	16.02	15.99	14.95
Retail	320.59	322.39	320.02	31.4	31.3	31.1	10.21	10.30	10.29
Finance-Ins. & R.E	461.73	469.21	438.59	35.6	35.9	35.2	12.97	13.07	12.46

Notes to Tables 1-3:

Tables 1&2- Prepared in cooperation with the U.S. Department of Labor, Bureau of Labor Statistics.

Table 3- Prepared in part with funding from the Alaska State Employment Security Division.

p/denotes preliminary estimates.

r/ denotes revised estimates.

Government includes employees of public school systems and the University, of Alaska.

Average hours and earnings estimates are based on data for fulland part-time production workers (manufacturing) and nonsupervisory workers (nonmanufacturing). Averages are for gross earnings and hours paid, including overtime pay and hours.

Benchmark: March 1993

Nonagricultural Wage and Salary Employment by Place of Work

	p /	r/	C	hanges	s from
Southeast Region	2/94	1/94	2/93	1/94	2/93
Total Nonag. Wage & Salary	30,800	30,300	30,950	500	-150
Goods-producing	3,650	3,250	4,200	400	-550
Mining	200	150	300	50	-100
Construction	1,000	950	950	50	50
Manufacturing	2,450	2,150	2,950	300	-500
Durable Goods	1,050	900	1,150	150	-100
Lumber & Woods Products	1,000	850	1,100	150	-100
Nondurable Goods	1,400	1,250	1,800	150	-400
Seafood Processing	650	550	650	100	0
Pulp Mills	550	550	900	0	-350
Service-producing	27,150	27,050	26,750	100	400
Transportation	2,450	2,450	2,350	0	100
Trade	5,500	5,600	5,250	-100	250
Wholesale Trade	500	500	450	0	50
Retail Trade	5,000	5,100	4,800	-100	200
Finance-Ins. & Real Estate	1,200	1,200	1,200	0	0
Services & Misc.	5,500	5,400	5,350	100	150
Government	12,500	12,400	12,600	100	-100
Federal	1,850	1,850	1,950	0	-100
State	5,500	5,450	5,550	50	-50
Local	5,150	5,100	5,100	50	50
Local	5,150	5,100	5,100	50	50

Anchorage-MatSu Region

	B-	~			
Total Nonag. Wage & Salary	123,500	123,300	120,150	200	3,350
Goods-producing	10,450	10,300	9,750	150	700
Mining	3,350	3,250	3,550	100	-200
Construction	5,450	5,400	4,600	50	850
Manufacturing	1,650	1,650	1,600	0	50
Service-producing	113,050	113,000	110,400	50	2,650
Transportation	12,650	12,600	12,650	50	0
Trade	27,700	28,050	26,600	-350	1,100
Finance-Ins. & Real Estate	7,250	7,300	6,900	-50	350
Service & Misc.	32,650	32,350	32,100	300	550
Government	32,800	32,700	32,150	100	650
Federal	11,700	11,850	11,700	-150	0
State	9,350	9,150	9,000	200	350
Local	11,750	11,700	11,450	50	300

Gulf Coast Region

Total Nonag. Wage & Salary	23,250	21,400	21,950	1,850	1,300
Goods-producing	5,500	3,800	4,850	1,700	650
Mining	1,000	1,000	1,000	0	0
Construction	950	850	600	100	350
Manufacturing	3,550	1,950	3,250	1,600	300
Seafood Processing	2,450	950	2,200	1,500	250
Service-producing	17,750	17,600	17,100	150	650
Transportation	2,000	2,000	2,050	0	-50
Trade	4,000	4,100	3,650	-100	350
Wholesale Trade	450	450	450	0	0
Retail Trade	3,550	3,650	3,200	-100	350
Finance-Ins. & Real Estate	600	600	600	0	0
Services & Misc.	4,850	4,750	4,500	100	350
Government	6,300	6,150	6,300	150	0
Federal	600	600	600	0	0
State	1,750	1,750	1,750	0	0
Local	3,950	3,800	3,950	150	0

	p/	r/	C	hange	s from:
Interior Region	2/94	1/94	2/93	1/94	2/93
Total Nonag. Wage & Salary	32,650	32,400	31,000	250	1,650
Goods-producing	2,200	2,150	1,900	50	300
Mining	750	650	500	100	250
Construction	900	950	900	-50	0
Manufacturing	550	550	500	0	50
Service-producing	30,450	30,250	29,100	200	1,350
Transportation	2,300	2,350	2,200	-50	100
Trade	6,800	6,950	6,300	-150	500
Finance-Ins. & Real Estate	1,050	1,050	1,050	0	0
Services & Misc.	7,150	7,000	6,700	150	450
Government	13,150	12,900	12,850	250	300
Federal	3,900	3,900	3,750	0	150
State	4,700	4,500	4,600	200	100
Local	4,550	4,500	4,500	50	50

Fairbanks North Star Borough

- WAX DOLLARD I TO I DII K	JULI DOI	· Vugil			
Total Nonag. Wage & Salary	28,550	28,350	27,200	200	1,350
Goods-producing	2,050	2,000	1,750	50	300
Mining	600	500	400	100	200
Construction	900	950	850	-50	50
Manufacturing	550	550	500	0	50
Service-producing	26,500	26,350	25,450	150	1,050
Transportation	1,950	2,000	1,850	-50	100
Trucking & Warehousing	450	500	450	-50	0
Air Transportation	600	600	550	0	50
Communication	250	250	250	0	0
Trade	6,400	6,500	5,900	-100	500
Wholesale Trade	800	800	750	0	50
Retail Trade	5,600	5,700	5,150	-100	450
Gen. Merch. & Apparel	1,150	1,250	900	-100	250
Food Stores	650	650	650	0	0
Eating & Drinking Places	2,000	2,050	1,900	-50	100
Finance-Ins. & Real Estate	1,000	1,000	1,000	0	0
Services & Misc.	6,550	6,450	6,200	100	350
Government	10,600	10,400	10,500	200	100
Federal	3,200	3,200	3,150	0	50
State	4,450	4,300	4,400	150	50
Local	2,950	2,900	2,950	50	0

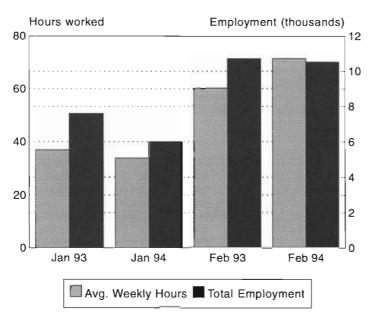
Southwest Region

19,750	16,750	19,900	3,000	-150
7,700	4,800	8,150	2,900	-450
7,400	4,500	7,850	2,900	-450
12,050	11,950	11,750	100	300
6,300	6,200	6,200	100	100
1,150	1,150	1,150	0	0
500	500	500	0	0
4,650	4,550	4,550	100	100
	7,700 7,400 12,050 6,300 1,150 500	7,700 4,800 7,400 4,500 12,050 11,950 6,300 6,200 1,150 1,150 500 500	7,700 4,800 8,150 7,400 4,500 7,850 12,050 11,950 11,750 6,300 6,200 6,200 1,150 1,150 1,150 500 500 500	7,700 4,800 8,150 2,900 7,400 4,500 7,850 2,900 12,050 11,950 11,750 100 6,300 6,200 6,200 100 1,150 1,150 0 0 500 500 500 0

Northern Region

- 10- 0-10 100 B 10-1	•				
Total Nonag. Wage & Salary	15,150	14,500	14,400	650	750
Goods-producing	5,500	4,900	5,050	600	450
Mining	4,100	4,050	4,250	50	-150
Service-producing	9,650	9,600	9,350	50	300
Government	4,750	4,800	4,400	-50	350
Federal	200	200	200	0	0.
State	350	350	350	0	0
Local	4.200	4.250	3.850	-50	350

February Seafood Employment Statistics Rebound



Source: Alaska Department of Labor, Research & Analysis

is British Petroleum's (BP) takeover of the Milne Point field operations from Conoco in January. BP's employment is growing as a result of the takeover, but at the expense of Conoco reducing its presence in Alaska. Although unconfirmed, the specter of more layoffs by the major producers hangs over the industry. Widely-circulated reports indicate that the oil industry will lose 400 jobs in another consolidation effort in the near future. On a positive note, spot prices for North Slope crude oil have been climbing recently. An extended price recovery would provide the oil industry and the state's treasury some sorely needed relief.

While the seafood, construction and oil industries were the headliners for job growth, Alaska's general merchandisers were the only source of significant job losses in February. Seasonal layoffs following the peak buying season were the reason. The addition of so many new large retail outlets during the last half of 1993 made this seasonal job loss more pronounced than in previous years. On the other hand, employment levels at general merchandise stores should get a significant boost in the next three months. Several large retailers are poised to open in late March and another in late April. These stores alone could mean nearly 1,000 additional retail jobs.

Unemployment Rates by Region & Census Area

Pe	rcent Unen		
	p/	r/	
	2/94	1/94	
Alaska Statewide	9.9	10.3	
AnchMatSu Region	8.3	8.5	
Municipality of Anchorage	7.2	7.4	
MatSu Borough	15.0	14.9	
Gulf Coast Region	14.5	17.2	
Kenai Peninsula Borough	17.2	17.8	
Kodiak Island Borough	7.0	17.5	
Valdez-Cordova	13.4	14.5	
Interior Region	11.2	11.6	
Denali Borough	18.3	16.2	
Fairbanks North Star Borough	10.3	10.8	
Southeast Fairbanks	17.3	19.0	
Yukon-Koyukuk	17.7	15.2	
Northern Region	11.1	10.8	
Nome	13.5	13.7	
North Slope Borough	3.9	4.0	
Northwest Arctic Borough	17.2	15.8	
Southeast Region	12.0	12.4	
Haines Borough	17.0	16.6	
Juneau Borough	7.8	8.1	
Ketchikan Gateway Borough	12.3	12.9	
Pr. of Wales-Outer Ketchikan	19.1	18.9	
Sitka Borough	13.4	14.4	
Skagway-Yakutat-Angoon	19.6	20.1	
Wrangell-Petersburg	15.2	15.8	
Southwest Region	6.0	6.1	
Aleutians East Borough	2.1	2.3	
Aleutians West	1.2	1.9	
Bethel	7.5	7.1	
Bristol Bay Borough	9.7	9.1	
Dillingham	9.8	10.3	
Lake & Peninsula Borough	7.8	8.7	
Wade Hampton	11.9	11.0	
Seasonally Adjusted Rates			
Alaska Statewide	8.2	8.6	
United States	6.5	6.7	

p/ denotes preliminary estimates $\,$ r/ denotes revised estimates Benchmark: March 1993

- Comparisons between different time periods are not as meaningful as other time series published by the Alaska Department of Labor.
- The official definition of unemployment currently in place excludes anyone who has made no attempt to find work in the four-week period up to and including the week that includes the 12th of each month. Most Alaska economists believe that Alaska's rural localities have proportionately more of these discouraged workers.

Source: Alaska Department of Labor, Research & Analysis

Alaska Employment Service

Anchorage: Phone 269-4800

Bethel: Phone 543-2210

Dillingham: Phone 842-5579

Eagle River: Phone 694-6904/07

Mat-Su: Phone 376-2407/08

Fairbanks: Phone 451-2871

Glennallen: Phone 822-3350

Kotzebue: Phone 442-3280

Nome: Phone 443-2626/2460

Tok: Phone 883-5629

Valdez: Phone 835-4910

Kenai: Phone 283-4304/4377/4319

Homer: Phone 235-7791

Kodiak: Phone 486-3105

Seward: Phone 224-5276

Juneau: Phone 790-4562

Petersburg: Phone 772-3791

Sitka: Phone 747-3347/3423/6921

Ketchikan: Phone 225-3181/82/83



The mission of the Alaska Employment Service is to promote employment and economic stability by responding to the needs of employers and job seekers.