


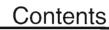
THE TRENDS 100



STATE DATA CENTER TO CLOSE JUNE 30,1994 SOME GROWTH, RESOURCE INDUSTRIES STRUGGLE

ALASKA DEPARTMENT OF LABOR WALTER J. HICKEL, GOVERNOR

ALASKA ECONOMIC



Alaska Economic Trends is a monthly publication dealing with a variety of economic-related issues in the state.

Alaska Economic Trends is funded by the Alaska Employment Service and published by the Alaska Department of Labor, Research and Analysis Section, P.O. Box 25501, Juneau, Alaska 99802-5501, Telephone: (907) 465-4500. Telefax: (907) 465-2101.

Editor's Note: The views presented in guest articles in *Alaska Economic Trends* do not necessarily reflect the views of the Alaska Department of Labor.

> Walter J. Hickel, Governor, State of Alaska

C.W. Mahlen, Commissioner, Department of Labor

> Chuck Caldwell, Chief, Research and Analysis

J. Pennelope Goforth, Editor

August 1994 Volume 14 Number 8 ISSN 0160-3345



- 1 Alaska Largest Private Employers in 1992: The *Trends* 100
- 8 State Data Center to Close June 30, 1994
- **9** Alaska's Employment Scene Some Growth, Resource Industries Struggle

Employment Scene Tables:

- 10 Nonagricultural Wage and Salary Employment—Alaska & Anchorage
- 10 Hours and Earnings for Selected Industries
- 11Nonagricultural Wage and SalaryEmployment in Other Economic Regions
- 12 Unemployment Rates by Region and Census Area

This publication, released by the Department of Labor's Alaska Employment Service and Research and Analysis Section, was produced at a cost of \$.50 per copy.

> Printed and distributed by ASETS*, a vocational training center and employment program.



Cover design by Jim Fowler

Permit No. 3369

Alaska's Largest 100 Private Employers The *Trends* 100

By Neal Fried and Holly Stinson

he Alaska Economic Trends 100 in 1993 was again headed by the Carrs grocery chain with 3,212 employees-the only private sector employer in the state with more than 3,000 employees. (See Table 1.) The second, third and fourth runners-up were Atlantic Richfield (ARCO), Providence Hospital and Alyeska Pipeline Service Co., respectively.

Top 10 firms shuffle rankings

Below the top four rankings there was some shuffling. Trident Seafoods slipped from fourth place in 1992 to seventh in 1993. The oil field service company VECO moved from the state's ninth ranking employer to number five in the state just slipping past British Petroleum (BP). VECO's work force grew in 1993 and BP downsized. This switch was not altogether an isolated event. The oil producers are choosing to contract more of their work out to others and VECO is one of those beneficiaries—a trend which is likely to accelerate in the future.

Alaska Airlines, the tenth largest employer in 1992, switched places with Mark Air in 1993. Alaska Airline's employment fell slightly while Mark Air's grew. National Bank of Alaska-the most geographically dispersed company listed-slipped a notch from seventh place to eighth. Employment in the bank grew, but not as fast as other firms. One interesting fact to note is that all top ten employers in the state had more than 1,000 employees in 1993-a first since the inception of this inventory in 1986.

Below par performance for the first time

For the first time, employment growth for Alaska's largest employers lagged behind the rest of the private sector. In 1993 the Trends 100 employment grew by less than half a percent, compared to 2.4% for the entire private sector economy. At least some if not most of the explanation for this change is that the industries which did not perform well in 1993-oil, seafood and timber- Source: Alaska Department of Labor, Research & Analysis Section.

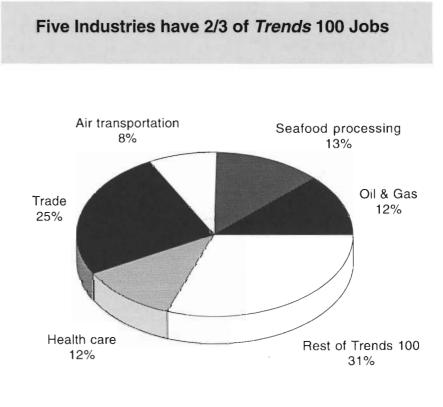
appear frequently in the Trends 100. For example, employment with BP and ARCO fell in 1993. The fish processing sector, well represented in this list, had a lackluster year. And it was a rough year for the state's timber industry which is dominated by large players such as Alaska Pulp and Ketchikan Pulp. Although these two firms lost employment in 1993, both are still listed. All three of these industries are disproportionately represented by large employers. (See Figure 1.)

Neal Fried and Holly Stinson are labor economists with the Research & Analysis Section, Administrative Services Division, Alaska Department of Labor. They are located in Anchorage.

Big firms pay more

As a rule the state's biggest employers pay higher wages than the rest of the private sector. The overall average monthly wage for this group was \$3,087 versus \$2,495 for the private sector as a whole. Although the 100 firms employed 30% of the private sector,





Alaska's 100 Largest Private Employers—1993

			Headquarters	
			or Largest	
Rank	Firm Name	Employment	Work Site	Business Activity
1	Carr Gottstein Foods	3,212	Anchorage	Retail-grocery
2	ARCO Alaska	2,516	Anchorage	Oil & Gas Production
3	Providence Hospital	1,996	Anchorage	Hospital
4	Alyeska Pipeline Service Co.	1,282	Anchorage	Pipeline
5	VECO	1,261	Anchorage	Oil Field Services
6	BP Exploration (Alaska)	1,254	Anchorage	Oil & Gas Production
7	Trident Seafoods	1,229	Akutan	Seafood Processing
8	National Bank of Alaska	1,180	Anchorage	Banking
9	Fred Meyer	1,118	Anchorage	Retail-general merchandise
10	Mark Air	1,045	Anchorage	Air Carrier
11	Alaska Airlines	975	Anchorage	Air Carrier
12	Safeway Stores	941	Anchorage	Retail-grocery
13	First National Bank of Anchorage	855	Anchorage	Banking
14	UniSea	824	Unalaska	Seafood Processing
15	Ketchikan Pulp Co.	814	Ketchikan	Pulp & Lumber Products
16	Fairbanks Memorial Hospital	784	Fairbanks	Hospital
17	Alascom	735	Anchorage	Telephone Communications
18	Icicle Seafoods	731	Petersburg	Seafood Processing
19	Westmark Hotels	714	Anchorage	Hotel
20	Alaska Pulp Corp.	675	Sitka	Pulp & Lumber Products
21	Federal Express	644	Anchorage	Air Courier Services
22	Alaska Regional Hospital	595	Anchorage	Hospital
23	Union Oil of California	581	Anchorage	Oil & Gas Production
24	JC Penney	565	Anchorage	Retail-general merchandise
25	Sears Roebuck & Co.	562	Anchorage	Retail-general merchandise
26	All Alaskan Seafoods	561	Kodiak	Seafood Processing
27	Tanana Chiefs Conference	554	Fairbanks	Social Services
28	Alaska Petroleum Contractors	553	Anchorage	Oil Field Services
29	ERA Aviation	545	Anchorage	Air Carrier
30	Pizza Hut	545	Anchorage	Retail-eating establishment
31	McDonalds	536	Anchorage	Retail-eating establishment
32	Alaska USA Federal Credit Union	529	Anchorage	Credit Union
33	Yukon Kuskokwim Health Corp.	515	Bethel	Health Care
34	Payless Drug Stores	509	Anchorage	Retail-general merchandise
35	Anchorage Daily News	503	Anchorage	Newspaper

Alaska's 100 Largest Private Employers—1993

Rank	Firm Name	Employment	Headquarters or Largest Work Site	Business Activity
36	Ogden Facility Management of Alask	a 494	Anchorage	Facilities Management
37	Southeast Alaska Regional Health	494 492	Juneau	Health Care
38	Spenard Builders Supply	491	Anchorage	Trade-lumber products
39	Alaska Commercial Co.	480	Anchorage	Retail-general merchandise
40	ARA Leisure Services	458	Fairbanks	Retail-caterer
41	Costco	456	Anchorage	Retail-general merchandise
42	Norquest Seafoods	447	Ketchikan	Seafood Processing
43	Peak Oilfield Service Co.	436	Prudhoe Bay	Oil Field Services
44	Kmart	435	Anchorage	Retail-general merchandise
45	NANA/Marriott Joint Venture	428	Anchorage	Retail-caterer
46	Piquniq Management	426	Amchitka	Facilities Support
47	Peter Pan Seafoods	418	King Cove	Manufacturing
48	Cook Inlet Processing	410	Nikiski	Seafood Processing
49	Chugach Electric Association	405	Anchorage	Electric Utility
50	United Parcel Service	382	Anchorage	Courier Services
51	Key Bank of Alaska	369	Anchorage	Banking
52	PACE (Sam's Club)	369	Anchorage	Retail-general merchandise
53	Wards Cove Packing Co.	368	Naknek	Manufacturing
54	Hotel Captain Cook	366	Anchorage	Hotel
55	Nordstrom	360	Anchorage	Retail-general merchandise
56	Salvation Army	356	Anchorage	Social services
57	Lamonts	345	Anchorage	Retail-apparel
58	Norton Sound Health Corp.	342	Nome	Health Care
59	Anchorage Hilton Hotel	338	Anchorage	Hotel
60	Tesoro Northstore (7-11)	337	Anchorage	Retail-grocery
61	Hope Cottages	337	Anchorage	Residential Care
62	Fishing Co. of Alaska	337	Seward	Seafood Processing
63	Sea-Land Freight Service	335	Anchorage	Shipping & Warehousing
64	Cominco Alaska	330	Red Dog	Mining
65	Burger King	327	Anchorage	Retail-eating establishments
66	Our Lady of Compassion Care Cent	er 327	Anchorage	Health Care
67	HC Price	327	Anchorage	Construction
68	Valley Hospital	321	Palmer	Hospital
69	Reeve Aleutian Airways	320	Anchorage	Air Carrier
70	Denali Foods/Taco Bell	318	Anchorage	Retail-eating establishments

Alaska's 100 Largest Private Employers—1993

			Headquarters	
Donk	Firm Name	Employment	or Largest	Duction of Auto Inc.
Rank	Firm Name	Employment	Work Site	Business Activity
71	Mark Air Express	317	Anchorage	Air Carrier
72	Alyeska Seafoods	315	Unalaska	Seafood Processing
73	North Pacific Processors	314	Cordova	Seafood Processing
74	Mayflower Contract Services	309	Anchorage	Bus Charter Services
75	Maniilaq Association	309	Kotzebue	Social Services
76	E & S Diversified Services	305	Anchorage	Maintenance Services
77	Matanuska Telephone Association	295	Palmer	Communications
78	Central Peninsula General Hospital	286	Soldotna	Hospital
79	Bristol Bay Area Health Corp.	286	Dillingham	Health care
80	Westward Seafood	274	Unalaska	Seafood Processing
81	Martin Marietta Op. Support	273	Anchorage	Radar station operator
82	Ketchikan General Hospital	273	Ketchikan	Hospital
83	International Seafoods	268	Kodiak	Seafood Processing
84	Alaska Sales & Service	262	Anchorage	Motor Vehicle Dealer
85	Peninsula Airways	262	Anchorage	Air Carrier
86	GCI Communications	257	Anchorage	Telephone Communications
87	Anchorage Cold Storage	253	Anchorage	Wholesale-grocery
88	Laidlaw Transit	246	Anchorage	Bus charter services
89	Mapco Express	243	Anchorage	Retail-gas stations
90	Norcon	238	Fairbanks	Oil Field Services
91	Pool Arctic Alaska	235	Anchorage	Oil Field Services
92	AK Spec Ed & Training (ASETS)	233	Anchorage	Sheltered workshop/voc. rehab
93	Northwest Airlines	232	Anchorage	Air Carrier
94	Sheraton Anchorage Hotel	230	Anchorage	Hotel
95	King Crab	225	Kodiak	Seafood Processing
96	Silver Bay Logging	223	Cube Cove	Logging
97	Alaska Hotel Properties (Princess)	219	Denali Park	Hotels
98	Enstar Natural Gas	218	Anchorage	Natural Gas Distribution
99	Westours Motorcoaches	217	Anchorage	Transportation-passenger
100	Telephone Utilities of the Northland	215	Anchorage	Telephone Communications
			A	
	TOTAL TRENDS 100 EMPLOYMEN	IT 53 750		

TOTAL TRENDS 100 EMPLOYMENT 5

53,759

Note: Based on 1993 average employment. Firms with identical employment ranked by unrounded employment.

Source: Alaska Department of Labor, Research & Analysis Section

1993 Employment

Trends 100 by Industry

1993 Employment

CONSTRUCTION	, ,
HC Price	327
FINANCE, INSURANCE & REAL ESTATE	
First National Bank of Anchorage	855
National Bank of Alaska	1,180
Key Bank of Alaska	369
Alaska USA Federal Credit Union	529
MANUEACTURING	
MANUFACTURING Other manufacturing	
Anchorage Daily News	503
Union Oil of California	581
Seafood processing	
King Crab	225
North Pacific Processors	314
Peter Pan Seafoods	418
Wards Cove Packing Co.	368
All Alaskan Seafoods Alyeska Seafoods	561 315
Icicle Seafoods	731
International Seafoods	268
Norquest Seafoods	447
Cook Inlet Processing	410
Trident Seafoods	1,229
UniSea	824
Westward Seafood	274
Fishing Co. of Alaska Wood products	337
Silver Bay Logging	223
Alaska Pulp Corp.	675
Ketchikan Pulp Co.	814
MINING	
Hard Rock Mining	220
Hard Rock Mining Cominco Alaska	330
Hard Rock Mining Cominco Alaska Oil & Gas	
Hard Rock Mining Cominco Alaska Oil & Gas ARCO Alaska	2,516
Hard Rock Mining Cominco Alaska Oil & Gas	
Hard Rock Mining Cominco Alaska Oil & Gas ARCO Alaska BP Exploration (Alaska) Pool Arctic Alaska Alaska Petroleum Contractors	2,516 1,254 235 553
Hard Rock Mining Cominco Alaska Oil & Gas ARCO Alaska BP Exploration (Alaska) Pool Arctic Alaska Alaska Petroleum Contractors Norcon	2,516 1,254 235 553 238
Hard Rock Mining Cominco Alaska Oil & Gas ARCO Alaska BP Exploration (Alaska) Pool Arctic Alaska Alaska Petroleum Contractors Norcon VECO	2,516 1,254 235 553 238 1,261
Hard Rock Mining Cominco Alaska Oil & Gas ARCO Alaska BP Exploration (Alaska) Pool Arctic Alaska Alaska Petroleum Contractors Norcon	2,516 1,254 235 553 238
Hard Rock Mining Cominco Alaska Oil & Gas ARCO Alaska BP Exploration (Alaska) Pool Arctic Alaska Alaska Petroleum Contractors Norcon VECO	2,516 1,254 235 553 238 1,261
Hard Rock Mining Cominco Alaska Oil & Gas ARCO Alaska BP Exploration (Alaska) Pool Arctic Alaska Alaska Petroleum Contractors Norcon VECO Peak Oilfield Service Co.	2,516 1,254 235 553 238 1,261
Hard Rock Mining Cominco Alaska Oil & Gas ARCO Alaska BP Exploration (Alaska) Pool Arctic Alaska Alaska Petroleum Contractors Norcon VECO Peak Oilfield Service Co. SERVICES Health care Southeast Alaska Regional Health Corp.	2,516 1,254 235 553 238 1,261
Hard Rock Mining Cominco Alaska Oil & Gas ARCO Alaska BP Exploration (Alaska) Pool Arctic Alaska Alaska Petroleum Contractors Norcon VECO Peak Oilfield Service Co. SERVICES Health care Southeast Alaska Regional Health Corp. Our Lady of Compassion Care Center	2,516 1,254 235 553 238 1,261 436 492 327
Hard Rock Mining Cominco Alaska Oil & Gas ARCO Alaska BP Exploration (Alaska) Pool Arctic Alaska Alaska Petroleum Contractors Norcon VECO Peak Oilfield Service Co. SERVICES Health care Southeast Alaska Regional Health Corp. Our Lady of Compassion Care Center Bristol Bay Area Health Corp.	2,516 1,254 235 553 238 1,261 436 492 327 286
Hard Rock Mining Cominco Alaska Oil & Gas ARCO Alaska BP Exploration (Alaska) Pool Arctic Alaska Alaska Petroleum Contractors Norcon VECO Peak Oilfield Service Co. SERVICES Health care Southeast Alaska Regional Health Corp. Our Lady of Compassion Care Center Bristol Bay Area Health Corp. Central Peninsula General Hospital	2,516 1,254 235 553 238 1,261 436 492 327 286 286
Hard Rock Mining Cominco Alaska Oil & Gas ARCO Alaska BP Exploration (Alaska) Pool Arctic Alaska Alaska Petroleum Contractors Norcon VECO Peak Oilfield Service Co. SERVICES Health care Southeast Alaska Regional Health Corp. Our Lady of Compassion Care Center Bristol Bay Area Health Corp. Central Peninsula General Hospital Fairbanks Memorial Hospital	2,516 1,254 235 553 238 1,261 436 492 327 286 286 784
Hard Rock Mining Cominco Alaska Oil & Gas ARCO Alaska BP Exploration (Alaska) Pool Arctic Alaska Alaska Petroleum Contractors Norcon VECO Peak Oilfield Service Co. SERVICES Health care Southeast Alaska Regional Health Corp. Our Lady of Compassion Care Center Bristol Bay Area Health Corp. Central Peninsula General Hospital Fairbanks Memorial Hospital Alaska Regional Hospital	2,516 1,254 235 553 238 1,261 436 492 327 286 286 784 595
Hard Rock Mining Cominco Alaska Oil & Gas ARCO Alaska BP Exploration (Alaska) Pool Arctic Alaska Alaska Petroleum Contractors Norcon VECO Peak Oilfield Service Co. SERVICES Health care Southeast Alaska Regional Health Corp. Our Lady of Compassion Care Center Bristol Bay Area Health Corp. Central Peninsula General Hospital Fairbanks Memorial Hospital	2,516 1,254 235 553 238 1,261 436 492 327 286 286 784
Hard Rock Mining Cominco Alaska Oil & Gas ARCO Alaska BP Exploration (Alaska) Pool Arctic Alaska Alaska Petroleum Contractors Norcon VECO Peak Oilfield Service Co. SERVICES Health care Southeast Alaska Regional Health Corp. Our Lady of Compassion Care Center Bristol Bay Area Health Corp. Central Peninsula General Hospital Fairbanks Memorial Hospital Alaska Regional Hospital Ketchikan General Hospital	2,516 1,254 235 553 238 1,261 436 492 327 286 286 784 595 273
Hard Rock Mining Cominco Alaska Oil & Gas ARCO Alaska BP Exploration (Alaska) Pool Arctic Alaska Alaska Petroleum Contractors Norcon VECO Peak Oilfield Service Co. SERVICES Health care Southeast Alaska Regional Health Corp. Our Lady of Compassion Care Center Bristol Bay Area Health Corp. Central Peninsula General Hospital Fairbanks Memorial Hospital Alaska Regional Hospital Alaska Regional Hospital Norton Sound Health Corp. Providence Hospital Valley Hospital	2,516 1,254 235 553 238 1,261 436 492 327 286 286 784 595 273 342 1,996 321
Hard Rock Mining Cominco Alaska Oil & Gas ARCO Alaska BP Exploration (Alaska) Pool Arctic Alaska Alaska Petroleum Contractors Norcon VECO Peak Oilfield Service Co. SERVICES Health care Southeast Alaska Regional Health Corp. Our Lady of Compassion Care Center Bristol Bay Area Health Corp. Central Peninsula General Hospital Fairbanks Memorial Hospital Alaska Regional Hospital Alaska Regional Hospital Ketchikan General Hospital Norton Sound Health Corp. Providence Hospital Valley Hospital Yukon Kuskokwim Health Corp.	2,516 1,254 235 553 238 1,261 436 492 327 286 286 784 595 273 342 1,996
Hard Rock Mining Cominco Alaska Oil & Gas ARCO Alaska BP Exploration (Alaska) Pool Arctic Alaska Alaska Petroleum Contractors Norcon VECO Peak Oilfield Service Co. SERVICES Health care Southeast Alaska Regional Health Corp. Our Lady of Compassion Care Center Bristol Bay Area Health Corp. Central Peninsula General Hospital Fairbanks Memorial Hospital Fairbanks Memorial Hospital Alaska Regional Hospital Ketchikan General Hospital Norton Sound Health Corp. Providence Hospital Valley Hospital Yukon Kuskokwim Health Corp. Hotels	2,516 1,254 235 553 238 1,261 436 492 327 286 286 784 595 273 342 1,996 321 515
Hard Rock Mining Cominco Alaska Oil & Gas ARCO Alaska BP Exploration (Alaska) Pool Arctic Alaska Alaska Petroleum Contractors Norcon VECO Peak Oilfield Service Co. SERVICES Health care Southeast Alaska Regional Health Corp. Our Lady of Compassion Care Center Bristol Bay Area Health Corp. Central Peninsula General Hospital Fairbanks Memorial Hospital Fairbanks Memorial Hospital Alaska Regional Hospital Norton Sound Health Corp. Providence Hospital Valley Hospital Yukon Kuskokwim Health Corp. Hotels Alaska Hotel Properties (Princess)	2,516 1,254 235 553 238 1,261 436 492 327 286 286 784 595 273 342 1,996 321 515 219
Hard Rock Mining Cominco Alaska Oil & Gas ARCO Alaska BP Exploration (Alaska) Pool Arctic Alaska Alaska Petroleum Contractors Norcon VECO Peak Oilfield Service Co. SERVICES Health care Southeast Alaska Regional Health Corp. Our Lady of Compassion Care Center Bristol Bay Area Health Corp. Central Peninsula General Hospital Fairbanks Memorial Hospital Alaska Regional Hospital Norton Sound Health Corp. Providence Hospital Valley Hospital Yukon Kuskokwim Health Corp. Hotels Alaska Hotel Properties (Princess) Anchorage Hilton Hotel	2,516 1,254 235 553 238 1,261 436 492 327 286 286 784 595 273 342 1,996 321 515 219 338
Hard Rock Mining Cominco Alaska Oil & Gas ARCO Alaska BP Exploration (Alaska) Pool Arctic Alaska Alaska Petroleum Contractors Norcon VECO Peak Oilfield Service Co. SERVICES Health care Southeast Alaska Regional Health Corp. Our Lady of Compassion Care Center Bristol Bay Area Health Corp. Central Peninsula General Hospital Fairbanks Memorial Hospital Fairbanks Memorial Hospital Alaska Regional Hospital Norton Sound Health Corp. Providence Hospital Valley Hospital Yukon Kuskokwim Health Corp. Hotels Alaska Hotel Properties (Princess)	2,516 1,254 235 553 238 1,261 436 492 327 286 286 784 595 273 342 1,996 321 515 219
Hard Rock Mining Cominco Alaska Oil & Gas ARCO Alaska BP Exploration (Alaska) Pool Arctic Alaska Alaska Petroleum Contractors Norcon VECO Peak Oilfield Service Co. SERVICES Health care Southeast Alaska Regional Health Corp. Our Lady of Compassion Care Center Bristol Bay Area Health Corp. Central Peninsula General Hospital Fairbanks Memorial Hospital Alaska Regional Hospital Alaska Regional Hospital Norton Sound Health Corp. Providence Hospital Valley Hospital Yukon Kuskokwim Health Corp. Hotels Alaska Hotel Properties (Princess) Anchorage Hilton Hotel Hotel Captain Cook	$\begin{array}{c} 2,516\\ 1,254\\ 235\\ 553\\ 238\\ 1,261\\ 436\\ \end{array}$ $\begin{array}{c} 492\\ 327\\ 286\\ 286\\ 784\\ 595\\ 273\\ 342\\ 1,996\\ 321\\ 515\\ 219\\ 338\\ 366\\ \end{array}$

SERVICES (cont.)	
Other services	
E & S Diversified Services	305
Maniilaq Association	309
Hope Cottages	337
Tanana Chiefs Conference	554
Salvation Army	356
Ogden Facility Management of Alas	ka 494
Piquniq Management	426
AK Spec Ed & Training (ASETS)	233
5 (********	
TRADE	
Eating & drinking	
ARA Leisure Services	458
Burger King	327
Denali Foods/Taco Bell	318
McDonalds	536
NANA/Marriott Joint Venture	
Pizza Hut	428
	545
Other retail	101
Spenard Builders Supply	491
Alaska Commercial Co.	480
Costco	456
Fred Meyer	1,118
JC Penney	565
Kmart	435
Nordstrom	360
PACE (Sam's Club)	369
Sears Roebuck	562
Carr Gottstein Foods	3,212
Safeway Stores	941
Tesoro Northstore (7-11)	337
Alaska Sales & Service	262
Mapco Express	243
Lamonts	345
Payless Drug Stores	509
Wholesale	000
Anchorage Cold Storage	253
5 5	
TRANSPORTATION, COMMUNICATIO	ON, UTILITIES
Air transportation	
Alaska Airlines	975
ERA Aviation	544
Mark Air	1,045
Mark Air Express	317
Northwest Airlines	232
Peninsula Airways	262
Reeve Aleutian Áirways	320
Federal Express	644
Communication & Utilities	0
Alascom	735
GCI Communications	257
Matanuska Telephone Association	295
Telephone Utilities of the Northland	
Martin Marietta Op. Support	215
Chugach Electric Association	
Enstar Natural Gas	405 218
Linstal Matural Ods	∠10

Source: Alaska Department of Labor, Research & Analysis Section.

217

246

309

335

382

1,282

Other transportation

Laidlaw Transit

Westours Motorcoaches

Mayflower Contract Services

Alyeska Pipeline Service Co.

Sea-Land Freight Service

United Parcel Service

Table•3

Trends 100 Newcomers

Alaska Hotel Properties (Princess) King Crab Kmart Laidlaw Transit Mapco Express Martin Marietta Op. Support Norcon Pool Arctic Alaska Silver Bay Logging Westours Motorcoaches

Source: Alaska Department of Labor, Research & Analysis Section

Table•4

Trends 100 Movers (Firms moving up 10 or more ranks from 1992)

> ARA Leisure Services Costco Denali Foods/Taco Bell HC Price International Seafoods Norquest Seafoods Norton Sound Health Corp. PACE (Sam's Club) Peak Oilfield Services

Source: Alaska Department of Labor, Research & Analysis Section

they paid out \$2 billion in wages in 1993, representing 37% of all private sector payroll.

Trends 100 firms located everywhere in the state

Although the largest work site or headquarters for 66 of these employers is Anchorage, their employees are spread around the state. Nine of the ten biggest employers' largest work sites or headquarters are in Anchorage but most employ people elsewhere in the state. Providence Hospital is the only top ten firm with all of their employees in Anchorage. On the other hand, National Bank of Alaska has offices in 37 communities in the state. Most of the employers who are headquartered or have their largest work site outside of Anchorage are in fish processing or health care.

Retail trade dominates employment

In 1993, one quarter of all *Trends* 100 employment was in trade—up from 24% in 1992. It is no surprise that trade's share is on the rise given the dramatic new entry and growth in retail over the past year. Not only did many of the veteran trade employers on the roll grow, but there were also a number of new players. The largest of the new players in trade was Kmart, ranked 44 with 435 employees. Another new player was Mapco Express, an aggressive service station operator which opened up new outlets around the state. A number of other retailers enjoyed strong growth, such as Fred Meyer and Pizza Hut.

Trade's slice of the *Trends* 100 may be the largest, but their share of all trade employment is relatively small compared to the other industries. Only 29% of the state's trade employment was represented by the state's biggest employers. This is because there are at least 3,600 retail trade establishments in the state—many of them only have a few employees.

Oil and gas maintains presence

Unlike retail, the oil and gas players in the *Trends* 100 dominate their industry. A full 68% of this industry's workers are with the employers on the list. The oil and gas indus-

try maintained their share of all employment. Producer companies like ARCO and BP trimmed their staff, but others such as Pool Arctic Alaska, VECO, and Norcon grew. The new partnership agreements instituted by the producers during the past two years are part of the reason why some oilfield service companies are enjoying spurts of strong growth.

Although the oil and gas industry represents only 12% of all employment in the *Trends* 100, its share of the payroll is 27%. From a payroll standpoint, the oil and gas industry's presence is felt considerably more than its employment because its average wage is so much higher. Their average monthly wage was \$6,851 compared to \$3,087 for all of the firms listed.

Construction, mining down to one

As a result of the 1993 closure of the Greens Creek Mine in Juneau, mining lost one of its two employers in the *Trends* 100. Cominco, which operates the Red Dog mine in the Northwest Arctic Borough, is now the lone mining representative.

The construction industry is again represented by one employer, HC Price. HC Price is one of the prime contractors doing pipeline rehab work for Alyeska. One reason why there are so few construction contractors is because of the seasonal nature of the industry. During the summer season many contractors employ in excess of 200 employees; but over the span of a 12-month period few ever break the 200 barrier.

Air transportation gains slightly

All the air transporters who made 1992's list were back in 1993. A few lost a bit of ground and others made some gains. Federal Express grew the most. Their employment went from 568 in 1992 to 644 in 1993. Their ranking also increased by four places.

Health care is big in services

Health care providers are responsible for the largest slice of services. The labor intensive nature of health care explains why they are so prevalent among the state's biggest employers —particularly hospitals. The health

care industry is labor intensive as nearly all of these institutions run three shifts. Unlike the past, however, overall employment did not grow in 1993. Hotels and lodging and nonprofit social service agencies such as the Salvation Army round out most of the rest of services.

Seafood processors lose some ground

Fourteen seafood processors made the list in 1993. One of them, King Crab, is a newcomer. Two others, International Seafoods and Norquest Seafoods, moved up more than ten rankings. As a group, however, they lost their momentum of past years. In fact, a majority of these processors employed fewer workers in 1993, as did the entire industry. A slowdown in the bottomfish boom is dampening the demand for workers.

Old standbys round out the financial sector

The three banks and one credit union which comprise the financial sector in the *Trends* 100 are identical with last year's line up. All but one of them grew in 1993. A healthier housing market and lots of mortgage activity kept this sector busy and healthy in 1993. We would like to thank the 100 employers who participated in this year's study for their cooperation, which made this article possible.

Definitions and Explanations

Employment data were obtained from the unemployment insurance reports which every employer in the state with one or more employees must file. Employment figures reported are the total number of people working during the payroll period that includes the 13th of each month (regardless of how many hours they worked).

Annual average employment is calculated by adding the 13 monthly figures reported to the Alaska Department of Labor on the Employer's Quarterly Report and dividing the total by 12.

Total employment of a parent company will not be captured, and therefore not appear in the *Trends* 100, if subsidiaries file unemployment insurance reports under separate employer account numbers.

Confidentiality laws protect employment information. Therefore, it was necessary to receive written permission from each employer to publish employment data.

State Data Center to Close June 30, 1994

by Kathryn Lizik

Kathryn Lizik is the coordinator of the State Data Center with the Research & Analysis Section of the Alaska Department of Labor. She is located in Juneau. **V V** e regret to inform you that due to budget cuts, the State Data Center program will cease operations June 30, 1994. Special census data extractions, mapping, and related services will no longer be available.

As the lead agency of this program it has been our pleasure to serve the data users of Alaska for the past 12 years. The SDC has responded to the data needs of agencies, businesses and individuals statewide by being a clearinghouse of population, economic and labor force data from decennialcensuses and by providing geographic and mapping assistance. In addition to information requests, the SDC has provided census training, furnished census products, managed major decennial census preparatory programs, reviewed official census counts for accuracy, assisted with redistricting, and maintained a network of 21 coordinating and affiliate offices across the state. These offices have provided a valuable service to Alaska. We thank them for their efforts and support.

Following is a list of contacts and phone numbers of those out-of-state census offices that can be contacted after June 30, 1994. This list includes the phone numbers for key sections at the U.S. Census Bureau as well as all the depository libraries in Alaska that retain Census products.

Census Bureau Sources of Information

Regional Office: Bureau of the Census 101 Stewart St. Ste 600 Seattle, WA 98101-1098 Cam McIntosh, Information Specialist Phone: 206-728-5314 FAX: 206-728-5336 National Office: U.S. Department of Commerce Bureau of the Census Washington, D.C. 20233 Phone: 301-763-4100 FAX: 301-763-4794

General Census Information:	Phone No.	General Census Information:	PhoneNo.
1990 Census Maps	301-763-4100	Group Quarters	301-763-2784
1990 Census Tabulations & Publications	301-763-3938	Historical Statistics	301-763-1034
Access to Census Records (age search)	812-285-5314	Income Statistics	301-763-8576
CENDATA (on-line service)	301-763-2074	Microdata Files	301-763-2005
Census History	301-763-7936	Poverty Statistics	301-763-8578
Confidentiality & Privacy	301-763-5063	Public Information	301-763-4040
Current Population Survey	301-763-4100	Reapportionment & Redistricting	301-763-3856
Disability	301-763-8300	School District Data	301-763-5476
Economic Studies	301-763-2705	Special Tabulations	301-763-5476
Education	301-763-1154	TIGER System:	
Equal Employment Opportunity	301-763-8199	Future Plans	301-763-4664
Federal Expenditure Data	301-763-5276	Product Sales	301-763-4100
Foreign Trade Information	301-763-5140	Government Finances	301-763-5356

Alaska Sources of Census Information

Depository Libraries in Alaska which receive Census related products:

Alaska State Library Reference Desk P.O. Box 110571 Juneau, AK 99801-0571 Phone Number: 907-465-2927 Fax Number: 907-465-2665

University of Alaska Anchorage Consortium Library 3211 Providence Drive Anchorage, AK 99508 Phone Number: 907-786-1874 Fax Number: 907-786-6050

Z.J. Loussac Library 3600 Denali Street Anchorage, AK 99503 Phone Number: 907-261-2975 Fax Number: 907-562-1244

Alaska Resources Library 222 W. 7th Street #36 Anchorage, AK 99513 Phone Number: 907-271-5025 Fax Number: 907-271-5965 Alaska Court System Anchorage Law Library 303 K Street Anchorage, AK 99501 Phone Number: 907-264-0585 Fax Number: 907-264-0733

U.S. District Court Library 222 W. 7th Ave. #31 Anchorage, AK 99513 Phone Number: 907-271-5655 Fax Number: 907-271-5640

University of Alaska Fairbanks Elmer E. Rasmuson Library 310 Tanana Drive Fairbanks, AK 99901 Phone Number: 907-474-7481 Fax Number: 907-474-6841

Ketchikan College Library Seventh & Madison Ketchikan, AK 99901 Phone Number: 907-225-4722 Fax Number: 907-225-3624

Some Growth, Resource Industries Struggle

by John Boucher

Alaska's unemployment rate fell slightly in May, from 8.7% in April to 8.6%. (See Table 4.) In Anchorage and Fairbanks unemployment came down slightly. In Southeast Alaska, unemployment fell more dramatically, a result of seasonal employment gains in the timber, fishing, and visitor industries. In several Southeast Alaska census areas, unemployment rates fell by two percentage points or more.

Meanwhile, unemployment climbed in a few areas of the state in May. The largest increase was in Kodiak, where unemployment nearly doubled from 13.2% in April to 22.3% in May. This was the highest unemployment rate in the state and was also one of the highest Kodiak has ever had. The end of the pollock season and a poor herring season idled most of Kodiak's fish processing work force. June pollock and halibut openings,

however, should mean many of these workers will soon return to work.

ARCO to lay off 750

ARCO Alaska, Alaska's second largest private employer, announced it would trim its work force by 750 jobs in Anchorage and the North Slope. This continues a pattern of oil industry job reductions. (See Figure 1.) Aside from the 1989 oil spill clean-up crews, this is the largest single-employer layoff since Wien Airlines closed in the mid-1980s. It also marks the fourth major layoff event since 1992. The Greens Creek mine, The Anchorage Times and Sitka pulp mill all preceded ARCO with large layoffs.

The ARCO layoff will put a damper on the state's economy, particularly in Anchorage. In 1993, oil production jobs in Anchorage

John Boucher is a labor economist with the Research & Analysis Section, Administrative Services Division, Alaska Department of Labor. He is located in Juneau.

Nonagricultural Wage and Salary Employment by Place of Work

Alaska

Municipality of Anchorage p/ r/ **Changes** from r/ Changes from p 5/94 4/94 5/93 4/94 5/93 5/94 4/94 5/934/94 5/93 Total Nonag. Wage & Salary 258,400 251,300 Total Nonag. Wage & Salary 253,100 7,100 5,300 120,300 117,000 117,600 3 300 2 700 Goods-producing 37,500 36,300 36,900 1,200 600 Goods-producing 11,300 10,000 11,200 1,300 100 Mining 9.600 9,600 10.000 0 -400 Mining 3,100 3,100 3,400 0 -300 Construction 12,900 11,300 2,000 Construction 10,900 1.600 6.400 5,200 6,000 1,200 400 Manufacturing 15,000 15,800 15,600 -800 -600 Manufacturing 1.800 1,700 1,800 100 0 **Durable** Goods 3,300 3,000 3,400 Service-producing 300 -100 109,000 107,000 106,400 2,000 2,600 Lumber & Wood Products 2,400 2,300 2,500 100 -100 Transportation 12,400 11.900 12,400 500 0 Nondurable Goods 11,700 12,800 12,200 -1,100 -500 Air Transportation 4.500 4,400 4,500 100 0 Seafood Processing 8,500 9,500 8,900 -1,000 -400 Communications 2,400 2,400 2.400 0 0 Pulp Mills 500 500 600 Trade 0 -100 27,600 26,900 25,900 700 1.700 Service-producing 220,900 215,000 216.200 5,900 4,700 Wholesale Trade 6,200 5,800 6.100 100 400 Transportation 23 800 Retail Trade 22.000 23,700 1,800 100 21,400 20,800 20,100 600 1,300 Gen. Merch. & Apparel Trucking & Warehousing 2,900 2,700 2,900 200 0 4.600 4,600 3,100 0 1,500 Water Transportation 2,000 1,700 2,100 300 -100 Food Stores 3.200 3.000 3,300 200 -100 Air Transportation 7,500 7,200 7,400 300 100 Eating & Drinking Places 7.100 6,900 7,100 200 0 Communications 3,800 3.800 3,800 Finance-Ins. & Real Estate 0 0 7,000 7,000 6,800 0 200 Trade 51,600 49,500 Services & Misc. 48,400 2,100 3.200 32.200 31,600 600 31,400 800 Wholesale Trade 8,500 8,200 7,900 300 600 Hotels & Lodging Places 2,400 2.300 2,400 100 0 **Retail Trade** 43,100 41,300 40,500 1,800 2,600 **Health Services** 6,400 6,300 6,400 100 0 Gen. Merch. & Apparel 8,800 8,700 6,400 100 2,400 Government 29,800 29,800 29,700 0 100 Food Stores Federal 7.000 6.700 7,000 11,700 300 11,700 0 11,700 0 0 Eating & Drinking Places 14,200 13,400 14,000 800 200 State 8.300 8.500 8.200 -200 100 Finance-Ins. & Real Estate 11,400 11,300 11,000 100 400 Local 9,800 9,600 9,800 200 0 Services & Misc. 58,800 56,300 57,700 2.500 1.100 4,800 Hotels & Lodging Places 6.000 5,900 100 1,200 Health Services 12,600 12,400 12,200 200 400 Government 75,300 75,900 75,400 -600 -100 Federal 19,900 19,700 19,900 200 0 State 21,600 22.300 21,600 -700 0 Local 33,800 33,900 33,900 -100 -100

Т b Ι е • 2 а

Alaska Hours and Earnings for Selected Industries

	Average Weekly Earnings		Earnings	Average Weekly Hours		Hours	Average Hourly Earnings		
	p/	r/		p/	r/		p/	r/	
	5/94	4/94	5/93	5/94	4/94	5/93	5/94	4/94	5/93
Mining	\$1,173.83	\$1,323.55	\$1,218.90	49.3	54.4	51.0	\$23.81	\$24.33	\$23.90
Construction	1,120.90	1,097.37	1,072.12	44.8	44.5	43.6	25.02	24.66	24.59
Manufacturing	495.30	420.26	513.73	39.0	36.8	36.8	12.70	11.42	13.96
Seafood Processing	347.63	291.20	352.91	37.1	35.0	39.3	9.37	8.32	8.98
Trans., Comm. & Utilities	663.56	638.32	651.96	36.3	34.9	36.2	18.28	18.29	18.01
Trade	381.71	374.83	376.75	33.9	33.2	33.4	11.26	11.29	11.28
Wholesale	609.74	603.34	614.06	39.8	38.8	39.9	15.32	15.55	15.39
Retail	336.48	328.64	330.31	32.7	32.0	32.1	10.29	10.27	10.29
Finance-Ins. & R.E	469.21	459.78	461.36	35.9	34.7	36.1	13.07	13.25	12.78

Notes to Tables 1-3:

Tables 1&2- Prepared in cooperation with the U.S. Department of Labor, Bureau of Labor Statistics.

Table 3- Prepared in part with funding from the Alaska State Employment Security Division

p/ denotes preliminary estimates.

r/ denotes revised estimates

Government includes employees of public school systems and the University of Alaska.

Average hours and earnings estimates are based on data for fulland part-time production workers (manufacturing) and nonsupervisory workers (nonmanufacturing). Averages are for gross earnings and hours paid, including overtime pay and hours.

Benchmark: March 1993

Nonagricultural Wage and Salary Employment by Place of Work

	p/	r/	(Changes	from
Southeast Region	5/94	4/94	5/93	4/94	5/93
Total	35,300	33,350	34,900	1,950	400
Goods Producing	5,600	5,000	5,750	600	-150
Mining	200	200	50	0	150
Construction	1,500	1,300	1,600	200	-100
Manufacturing	3,900	3,500	4,100	400	-200
Durable Goods	1,900	1,750	2,000	150	-100
Lumber & Woods Products	1,800	1,650	1,900	150	-100
Nondurable Goods	2,000	1,750	2,100	250	-100
Seafood Processing	1,250	1,000	1,300	250	-50
Pulp Mills	550	550	600	0	-50
Mining	29,700	28,350	29,150	1,350	550
Transportation	3,050	2,700	3,100	350	-50
Trade	6,500	5,950	6,050	550	450
Wholesale Trade	550	500	500	50	50
Retail Trade	5,950	5,450	5,550	500	400
Finance-Ins. & Real Estate	1,300	1,250	1,250	50	50
Services & Misc.	6,300	5,800	6,100	500	200
Government	12,550	12,650	12,650	-100	-100
Federal	2,050	1,950	2,100	100	-50
State	5,350	5,550	5,450	-200	-100
Local	5,150	5,150	5,100	0	50

Anchorage-MatSu Region

Total	129,450	126,050	126,400	3,400	3,050
Goods	12,150	10,850	11,800	1,300	350
Mining	3,250	3,300	3,550	-50	-300
Construction	7,000	5,750	6,400	1,250	600
Manufacturing	1,900	1,800	1,850	100	50
Service-producing	117,300	115,200	114,600	2,100	2,700
Transportation	13,250	12,750	13,350	500	-100
Trade	29,950	29,250	28,100	700	1,850
Finance-Ins. & Real Estate	7,400	7,400	7,150	0	250
Service & Misc.	34,000	33,150	33,450	850	550
Government	32,700	32,650	32,550	50	150
Federal	11,750	11,750	11,800	0	-50
State	9,200	9,350	9,000	-150	200
Local	11,750	11,550	11,750	200	0

Gulf Coast Region

Total Nonag. Wage & Salary	26,100	24,750	25,500	1,350	600	
Goods-producing	6,350	6,150	6,300	200	50	
Mining	1,150	1,100	1,200	50	-50	
Construction	1,350	1,100	1,000	250	350	
Manufacturing	3,850	3,950	4,100	-100	-250	
Seafood Processing	2,550	2,700	2,800	-150	-250	
Service-producing	19,750	18,600	19,200	1,150	550	
Transportation	2,200	2,100	2,200	100	0	
Trade	4,900	4,550	4,500	350	400	
Wholesale Trade	600	550	550	50	50	
Retail Trade	4,300	4,000	3,950	300	350	
Finance-Ins. & Real Estate	650	600	650	50	0	
Services & Misc.	5,750	5,050	5,500	700	250	
Government	6,250	6,300	6,350	-50	-100	
Federal	650	600	650	50	0	
State	1,750	1,750	1,700	0	50	
Local	3,850	3,950	4,000	-100	-150	

	p/	r/	Changes from:		
Interior Region	5/94	4/94	5/93	4/94	5/93
Total Nonag. Wage & Salary	35,800	33,950	34,900	1,850	900
Goods-producing	2,950	2,550	2,700	400	250
Mining	800	850	600	-50	200
Construction	1,500	1,100	1,500	400	0
Manufacturing	650	600	600	50	50
Service-producing	32,850	31,400	32,200	1,450	650
Transportation	3,100	2,400	3,000	700	100
Trade	7,600	7,200	7,300	400	300
Finance-Ins. & Real Estate	1,150	1,100	1,150	50	0
Services & Misc.	7,800	7,300	7,550	500	250
Government	13,200	13,400	13,200	-200	0
Federal	4,100	4,000	4,000	100	100
State	4,450	4,800	4,600	-350	-150
Local	4,650	4,600	4,600	50	50

Fairbanks North Star Borough

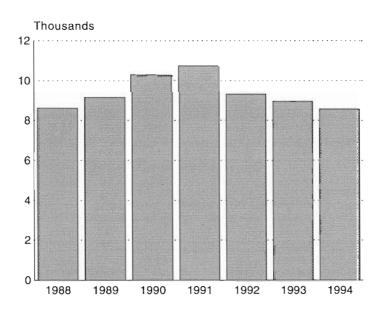
Total Nonag. Wage & Salary	30,750	29,550	30,150	1,200	600
Goods-producing	2,700	2,300	2,550	400	150
Mining	700	700	500	0	200
Construction	1,400	1,050	1,450	350	-50
Manufacturing	600	550	600	50	0
Service-producing	28,050	27,250	27,600	800	450
Transportation	2,350	2,000	2,300	350	50
Trucking & Warehousing	500	450	450	50	50
Air Transportation	600	600	600	0	0
Communication	300	250	300	50	0
Trade	7,050	6,750	6,850	300	200
Wholesale Trade	800	800	800	0	0
Retail Trade	6,250	5,950	6,050	300	200
Gen. Merch. & Apparel	1,200	1,150	950	50	250
Food Stores	700	650	700	50	0
Eating & Drinking Places	2,600	2,450	2,600	150	0
Finance-Ins. & Real Estate	1,100	1,000	1,050	100	50
Services & Misc.	6,950	6,700	6,700	250	250
Government	10,600	10,800	10,700	-200	-100
Federal	3,400	3,300	3,350	100	50
State	4,150	4,500	4,300	-350	-150
Local	3,050	3,000	3,050	50	0

Southwest Region

Total Nonag. Wage & Salary	17,100	18,150	17,150	-1,050	-50
Goods-producing	4,950	6,100	5,250	-1,150	-300
Seafood Processing	4,550	5,750	4,800	-1,200	-250
Service-producing	12,150	12,050	11,900	100	250
Government	6,150	6,150	6,300	0	-150
Federal	1,100	1,100	1,150	0	-50
State	500	500	500	0	0
Local	4.550	4.550	4.650	0	-100
Northern Region	1				
Nonthown Posion					
	14,900	15,150	14,250	-250	650
Total Nonag. Wage & Salary		15,150 5,550	14,250 5,100	-250 -100	650 350
Total Nonag. Wage & Salary	14,900			100 CO 100	
Northern Region Total Nonag. Wage & Salary Goods-producing Mining Service-producing	14,900 5,450	5,550	5,100	-100	350
Total Nonag. Wage & Salary Goods-producing Mining	14,900 5,450 4,200	5,550 4,200	5,100 4,550	-100 0	350 -350
Total Nonag. Wage & Salary Goods-producing Mining Service-producing	14,900 5,450 4,200 9,450	5,550 4,200 9,600	5,100 4,550 9,150	-100 0 -150	350 -350 300
Total Nonag. Wage & Salary Goods-producing Mining Service-producing Government	14,900 5,450 4,200 9,450 4,400	5,550 4,200 9,600 4,600	5,100 4,550 9,150 4,350	-100 0 -150 -200	350 -350 300 50

Figure•1

Oil Industry Job Cuts Continue Total Oil Industry Employment 1988-94



Note: Annual averages except 1994, which is May estimate.

Source: Alaska Department of Labor, Research & Analysis Section.

¹/ Source: Alaska Department of Labor, Research and Analysis Section. 1993 Employment and Earnings data. Average annual wage per job for Municipality of Anchorage, Crude Petroleum and Natural Gas (SIC group 131), and total employment. Individuals may experience a lower annual wage, especially if they worked less than a full year. paid, on average, more than \$90,000 per year. This compares to an annual average wage in Anchorage of about \$33,500.1/ If twothirds to three-fourths of the ARCO payroll lost is in Anchorage, that means a \$45-\$55 million impact in terms of lost wages. Payroll impacts will be even larger due to the recent BP Exploration announcement of a 4% decrease in employee wages. If oil industry payroll losses reach \$100 million, that amounts to a drop of about 2.5% in Anchorage's total wage and salary payroll. That excludes any secondary effect of oil industry wages spent in Anchorage's economy. The oil worker wages spent in Anchorage's retail and services sectors are significant. Dropping oil industry wages could also adversely impact the market for single-family homes.

This scenario assumes that all of the industry wages are lost and that the laid-off workers do not find other work in Anchorage. If the late 1991 round of oil-industry cutbacks is a barometer, that scenario is pessimistic. Slightly more than half of the individuals who worked for the major oil producers during the third quarter of 1991 were still working in Alaska for another employer during the third quarter of 1993.

As an isolated event, the ARCO layoffs are not a knock-out blow to Alaska's economy. However, the layoff continues a troublesome

Table•4

Unemployment Rates by Region & Census Area

1	Percent Unemployed	
	р/	r/
	5/94	4/94
Alaska Statewide	8.6	8.7
AnchMatSu Region	7.1	7.3
Municipality of Anchorage	6.2	6.4
MatSu Borough	12.6	12.8
Gulf Coast Region	14.1	13.3
Kenai Peninsula Borough	12.0	13.9
Kodiak Island Borough	22.3	13.2
Valdez-Cordova	9.5	10.7
Interior Region	9.5	10.1
Denali Borough	7.4	13.5
Fairbanks North Star Boroug	gh 8.9	9.3
Southeast Fairbanks	13.7	15.3
Yukon-Koyukuk	17.0	17.5
Northern Region	11.4	10.9
Nome	13.4	13.4
North Slope Borough	4.1	3.5
Northwest Arctic Borough	18.4	17.2
Southeast Region	8.0	8.8
Haines Borough	8.2	13.3
Juneau Borough	5.9	5.9
Ketchikan Gateway Borough	8.6	8.6
Pr. of Wales-Outer Ketchikan	n 11.6	13.6
Sitka Borough	11.3	11.7
Skagway-Yakutat-Angoon	9.2	12.8
Wrangell-Petersburg	7.4	10.0
Southwest Region	8.0	6.9
Aleutians East Borough	7.8	5.2
Aleutians West	2.1	1.7
Bethel	10.9	8.7
Bristol Bay Borough	2.9	6.8
Dillingham	9.0	10.0
Lake & Peninsula Borough	7.6	8.2
Wade Hampton	14.1	12.2
Seasonally Adjusted Rates		
Alaska Statewide	8.3	8.3
United States	6.0	6.4

p/ denotes preliminary estimates r/ denotes revised estimates Benchmark: March 1993

 Comparisons between different time periods are not as meaningful as other time series published by the Alaska Department of Labor.

 The official definition of unemployment currently in place excludes anyone who has made no attempt to find work in the four-week period up to and including the week that includes the 12th of each month. Most Alaska economists believe that Alaska's rural localities have proportionately more of these discouraged workers.

Source: Alaska Department of Labor, Research & Analysis Section.

pattern of struggle in Alaska's resource-based industries. Alaska's timber, fish and oil industries are all struggling at the moment. Only the visitor industry is generating any significant new job growth. The current construction and retail trade job growth cannot propel economic growth indefinitely, and that clouds the future outlook for Alaska's economy considerably.

Alaska Employment Service

Anchorage: Phone 269-4800
Bethel: Phone 543-2210
Dillingham: Phone 842-5579
Eagle River: Phone 694-6904/07
Mat-Su: Phone 376-2407/08
Fairbanks: Phone 451-2871
Glennallen: Phone 822-3350

Kotzebue: Phone 442-3280
Nome: Phone 443-2626/2460
Tok: Phone 883-5629
Valdez: Phone 835-4910
Kenai: Phone 283-4304/4377/4319
Homer: Phone 235-7791

Kodiak: Phone 486-3105 Seward: Phone 224-5276 Juneau: Phone 790-4562 Petersburg: Phone 772-3791 Sitka: Phone 747-3347/3423/6921 Ketchikan: Phone 225-3181/82/83



The mission of the Alaska Employment Service is to promote employment and economic stability by responding to the needs of employers and job seekers.